GEAR TECHNOLOGY

The Journal of Gear Manufacturing

GEAR EXPO SHOW ISSUE

November/December 19

TTO SEE IN INDIANAPOLIS WHERE TO GO, WI DETERMINING SPLINE MISALIGNMENT CAPABILITY

PLUS • Interview with David Goodfellow of American Pfauter

Addendum—A Good Ole Gear Book

THE GEAR INDUSTRY'S INFORMATION SOURCE

KAPP. The intelligent gear grinding machine


Leave it to KAPPthe innovators of non-dressable **CBN** grinding wheel technology—to bring you the VAS 55 P. a 5-axis CNC gear grinding machine with optional VUS package for internal gears. **It puts gear grinding using** dressable or non-dressable wheels, intelligent wheel dressing, and in-process measurement into one high performance package.

- From non-dressable to dressable wheels.

 In addition to KAPP's world-renowned single-layer CBN plated grinding wheel technology, the VAS 55 P CNC 5-axis machine also incorporates an advanced wheel dressing unit for dressable wheels.
- inspection and stock removal measurement system helps optimize gear tooth profiles by measuring profile data after grinding and feeding corrective data to the dresser. Complete gear inspection and evaluation after finish grinding is also possible.
- To KAPP it off. Just call American Pfauter today at (815) 282-3000 to learn more about this new KAPP technology.



Critical gear tooth elements are measured by the Integrated Measurement System.



Information is fed back into the CNC for automatic correction by the dresser.



PEAUTER AMERICAN PEAUTER

Limited Partnershi

1351 Windsor Road Loves Park, IL 61132-2698 U.S.A. CIRCLE A-1 on READER SERVICE CARD Phone: 815-282-3000 Telefax: 815-282-3075

Pfauter-Maag Cutting Tools Pfauter-Maag's **VISION 2000** mission is making it possible for manufacturers worldwide to dramatically improve the quality, productivity and cost of their gear-making operations. Find out how. Call or write today for the new VISION 2000 brochure. **Pfauter-Maag Cutting Tools** Limited Partnership Phone: 815-877-8900 1351 Windsor Road Loves Park, IL 61111 USA Fax: 815-877-0264 CIRCLE A-2 on READER SERVICE CARD

GEAR INSPECTION CHECK LIST

GEAR MANUFACTURING PROCESS CONTROL CAN'T BE BUILT AROUND EMPTY PROMISES

You base your buying decisions on solid facts: precision, speed, reliability, service and support. So separate promises from proven performance by demanding that your gear inspection system supplier answers these questions:

- □ 1. Can the system's accuracy claims be traced?
- 2. Does the system repeat (six sigma) to sub-micron levels?
 - 3. Can the system precisely measure involute modifications?
- 4. Is it a PC-based system with networking capability?
- 5. Can the analysis software be tailored to meet specific needs?
- □ 6. Is an extended software warranty provided?
- ☐ 7. Can the system's reliability track record be verified?
- 8. Does the design, assembly, software, sales and support come from one dependable source?

SEND FOR FREE TECH REPORT

Get our answers to the questions above, and see why more professionals trust M&M Precision Systems. Where you get proven results without the hype. Phone 513/859-8273 or fax 513/859-4452.

M&M PRECISION
SYSTEMS Corporation

"THE METROLOGY AND MOTION PEOPLE"
CIRCLE A-5 on READER SERVICE CARD



GEAR TECHNOLOGY

NOVEMBER/DECEMBER 1995

The Journal of Gear Manufacturing

GEAR EXPO '95 — INDIANAPOLIS IN NOVEMBER



22

The	Goof-Off	Guide	to	Indianapol	IS
-					

Guide to the Goods

FEATURES

The Effect of Web & Flange Thickness on Non-Metallic Gear Performance

Designing thin-rimmed gears......30

Determining Spline Misalignment Capabilities

DEPARTMENTS



56

Gear Profiles

An interview with David Goodfellow of American Pfauter......9

Management Matters

Industry News 39

Technical Calendar.......40

New Products 49

Classifieds 54

courtesy of Niagara Gear Corporation, Buffalo, NY.

Cover photo





CIRCLE A-3 on READER REPLY CARD



With the available number of precision gear cutting tool suppliers reduced, isn't it good to know that you still have an option?

Your alternative source...



AMERICAN SYKES COMPANY

SOLUTIONS for the Gear Manufacturer

Suppliers of Precision:

Hobs - All Types

Shapers - Disc, Shank, Deep Counterbore,

Herringbone, Rack Type

Shavers - Conventional, Diagonal, In-Feed

Hones - External & Internal Adjustable Floating Reamers

Phone: (513) 427 - 0507 or Fax: (513) 427 - 9653

A member of the David Brown Group

of Companies

CIRCLE A-4 on READER REPLY CARD

GEAR TECHNOLOGY

"BPA International Publication Membership Applied for September 1994."

EDITORIAL

Publisher & Editor-in-Chief Michael Goldstein

Associate Publisher & Managing Editor James K. Spalding, CBC

Senior Editor Nancy Bartels

Associate Editor William R. Stott

Technical Editors Robert Errichello William L. Janninck Don McVittie Robert E. Smith

ART

Art Director Jean Bartz

ADVERTISING

Advertising Manager Patricia Flam

CIRCULATION

Circulation Coordinator Deborah Donigian

RANDALL PUBLISHING STAFF

President Michael Goldstein

Vice President Richard Goldstein

Vice President/General Manager James K. Spalding, CBC

Controller Patrick Nash

Accounting Laura Manion

Art Consultant Marsha Goldstein

VOL. 12, NO. 6

GEAR TECHNOLOGY, The Journal of Gear Manufacturing (ISSN 0743-6858) is published bimonthly by Randall Publishing, Inc., 1425 Lunt Avenue, P.O. Box 1426, Elk Grove Village, IL 60007, (708) 437-6604. Cover price \$5.00 U.S. Second-Class postage paid at Arlington Heights, IL, and at additional mailing office. Randall Publishing makes every effort to ensure that the processes described in GEAR TECH-NOLOGY conform to sound engineering practice. Neither the authors nor the publisher can be held responsible for injuries sustained while following the procedures described. Postmaster: Send address changes to GEAR TECHNOLO-GY, The Journal of Gear Manufacturing, 1425 Lunt Avenue, P.O. Box 1426, Elk Grove Village, IL, 60007. ©Contents copyrighted by RAN-DALL PUBLISHING, INC., 1995. Articles appearing in GEAR TECHNOLOGY may not be reproduced in whole or in part without the express permission of the publisher or the author. Contents of ads are subject to Publisher's approval.

BEVEL GEAR

High Precision,

CUTTING

High Performance

TOOLS

Low Cost


GMI is your single source for bevel gear cutting tools to fit any bevel gear cutting machines.

ou can trust GMI to supply you with bevel gear tools, no matter what machinery you are currently running. In keeping with the GMI tradition of offering only the best in gear cutting, deburring and finishing machinery, the quality found in our line of cutting tools equals or exceeds all competitors.

All GMI bevel gear tools offer the same high precision and high performance as OEM tools, only at a significant savings! Our tools use high-tensile steel to increase their resistance to wear and increase the volume of material removed between sharpening operations.

Strict manufacturing specifications on process and heat treatment guarantee high quality throughout the tool life. Excellent tooth finish is ensured by precision machining and superior control of surface finish. And to ensure that all tools meet GMI standards, they are all tested using state-of-the-art control processes.

GMI bevel gear tools - the best value available in modern high precision bevel gear cutting tools.



GMI offers a wide variety of modern high precision bevel gear cutting tools, with the GMI quality that exceeds our competitors.


GMI gives you the edge to emerge as a major player in a world economy.

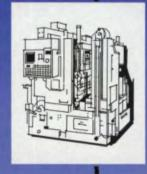


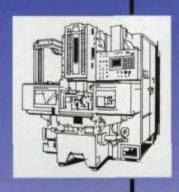
GMI 6708 Ivandale Rd. P.O. Box 31038 Independence, OH 44131 Phone (216) 642-0230 FAX (216) 642-0231 CIRCLE A-57 on READER SERVICE CARD


Our family of gear machines shares a name-

and a whole lot more.









SHAPING

SC15CNC SC63CNC SC25CNC SC100CNC SC40CNC

HOBBING

GC10CNC GC40CNC GC15CNC GC63CNC GC20CNC GC100CNC GC25CNC GB-H18CNC GC30CNC

SHAVING

FA30CNC FA45CNC

GRINDING

ZG400CNC ZG1000CNC

Sophisticated cutting mechanisms give you high productivity for gear shaping needs up to 1 meter diameter.

Get high precision gears—up to 1 meter—with our gear hobbers—fast.

Cut gears up to 450 mm fast, with simple set up and conversational programming on our gear shavers.

Our highly precise grinders give you gears that meet the highest world-class standards.

The most complete family of gear cutting machines share Mitsubishi machine construction, Mitsubishi software, and common controls. For the fastest CNC learning curves and the highest quality gears, contact your Mitsubishi representative today.



MHI Machine Tool U.S.A., Inc. 907 W. Irving Park Road • Itasca, IL 60143-2023 Phone: (708) 860-4222 • FAX: (708) 860-4233

CIRCLE A-31 on READER SERVICE CARD



Come see us at Booth #348

QUESTIONS

KEEP YOU UP AT NIGHT

ometimes in the pressure to meet deadlines and handle the Crisis of the Day, we lose sight of the forest for the trees. As a partial cure for this syndrome, I recently reviewed the six interviews with gear industry leaders that have appeared in our pages during the last year, trying to get a grasp of a larger picture. It struck me with renewed force how six men, each with a lifetime of experience in this business, see the gear industry forest the same way.

Each phrased it differently or pointed to a different aspect of the picture, but the conclusion in each case was the same economic, political and technological forces are converging to force a "second industrial revolution." We are looking at changes in the way we work and do business no less momentous than the advent of the steam engine, and there's no going

back; the revolution is here.

- 1. In the light of the shake-outs and consolidations of the last 10 years, is there room in the industry for more than a half-dozen gear machine manufacturers? If not, what does that mean for machine buyers and other sellers? Is this an industry in which anyone else can make money any more? What does this shrinking supplier base mean to me as a customer?
- 2. What am I to make of the "gearless" gear-making machine? How many other "gearless" devices are on the drawing board, and what do they mean for the future of the industry?
- 3. What is the market for gears going to be like in ten years? Twenty? What is the future of my gear-related business in such an economic environment?
- 4. What other new technologies are lurking just around the corner that could dramatically change the way I design, produce and sell gears? Could one of them conceivably make my business irrelevant? What am I doing to find out?
- 5. Can I continue to serve only regional or local markets when the economy becomes more and more global every day? How?
- 6. What am I doing to find markets to replace those that are dead
- 7. How do I attract, train and keep the bright, flexible, creative and highly skilled workers I need in a world where manufacturing is considered a "dead end" job?
- 8. How do I ready my business to offer 24-hour turn-around, job lots of one, instant customer service, audited and documented quality systems and other demands of the new work world?
- 9. How prepared am I to meet the demands of customers who want me to e-mail the drawings, give them our catalog and parts lists on CD-ROM and do all the negotiating by video-conference?
- 10. Have I explored the possibilities offered by the Internet to help generate business, cut costs, exchange information and improve customer service?
- 11. How do I use the vast quantities of available information to my advantage and not be overwhelmed by them instead? How do I separate the hype from the real things about this revolution?

There's no point complaining or wishing it were different. We're at the beginning of a whole new ball game. Is the gear industry ready to play? Is your particular gear-related business?

As if you didn't have enough to keep you up nights, you need to start thinking about the questions in the left-hand column. Ignore them and you could become one of the 8-track tape drive manufacturers of the 1990s.

These are only a few of the questions facing us on the eve of the next industrial revolution. New ones arise every day.

PLEASANT DREAMS.

Michael Goldstein

Mohael Lesslem Publisher and Editor-in-Chief



STAR PRECISION HOBS...

BECAUSE NOT ALL GEARS ARE CREATED EQUAL

SEE US AT GEAR EXPO BOOTH #200



The only way to get top quality gears, is to machine them with precision hobs. At Star Cutter, we utilize the most advanced technology available to insure that each of our precision hobs will deliver the exact performance you need — cut after cut, day after day.

Take advantage of our experienced engineering department to design and develop the most economical hob to meet your individual special unique gear manufacturing requirements. These hobs are available with Gold Star titanium nitride, titanium carbo-nitride and other advanced Gold Star coatings.

If faster-running, quieter and more accurate gears are your objective, you can't do better than Star. Call, write or fax for more information.



P.O. Box 376 Farmington, MI 48332-0376 810/474-8200 FAX 810/474-9518 CIRCLE A-22 ON READER SERVICE CARD

David Goodfellow of American Pfauter, L.P.

Gear Technology speaks with David Goodfellow, president of American Pfauter, L.P., and Pfauter-Maag Cutting Tools, L.P., to get his impressions about the state of the gear industry and its prospects for the future.

GT: Let's talk first about international markets. How important are they to the gear industry in general and to American Pfauter in particular? Which emerging markets are you concentrating on?

DG: I think it is necessary for companies to deal globally today. You can't afford to do business only in North America, I say North America because we all too often forget that Canada and Mexico are very important trading partners. To us at American Pfauter, export means anything off the North American shoreline.

Probably the most important international market today is Asia, the Pacific Rim-Japan, Korea, Taiwan and Malaysia. Everybody gets very excited about China, but I think we are just on the verge of learning how to do business with China. There are a lot of risks, but it is necessary to start becoming active there. And India will have a billion people in the next couple of years.

The biggest potential for us right now, though, especially here in America, is in Japan, Korea and Taiwan. Now we are seeing a lot of activity coming out of Taiwan because of their growth, especially in the moped/motorcycle market. A lot of that product is going from Taiwan into mainland China, so we are getting to China indirectly through Korea or Taiwan and sometimes Japan.

But the overwhelming reason to think



David Goodfellow, president, American Pfauter about export markets is to allocate very

high costs over a lot of products. When we think about the cost of developing our products today, how much time and energy are required for new product innovations, software, control systems and things like that, we no longer can allocate those costs only to America, North America or to Europe.

The Pfauter Group needs to expand three ways: a strong base in our North American market; a strong presence in Europe; and some kind of cooperation with Asian countries. In the long term you can't just export; you have to have some kind of value added, maybe in the form of joint ventures, technology transfers or mergers and acquisitions, because globally, marketing just doesn't mean import/export. Global markets mean you have to have presence. If you want to just distribute, your business will go up and down with the exchange rates. Pfauter's long-term goal is to have European operations to satisfy the European market, North

American operations to satisfy the North American market and Asian operations for that market.

GT: What about South America? Do you see that as an emerging market?

DG: The automotive business in Brazil and Argentina is growing, and as a result, especially with the relationships at Ford, Volkswagen and Mercedes-Benz, all mainstay customers of ours, we see significant improvement. I think this will be a very strong market eventually, but again you have risk of exchange and political problems. But I don't think you'll see the same kind of long-term, stable growth you'll see in places like India, Korea, Japan and Taiwan.

GT: What about the pitfalls of doing business globally?

DG: Well, of course, one of the biggest downsides, if you don't have manufacturing facilities or value added in those places, is exchange rates, but maybe the most significant one is the language and cultural differences. In other countries, everything you see on a quotation request or in a written spec is really only the beginning. You can't just deliver a product according to a written specification as we do here. Asian customers want different kinds of care and help than our domestic customers do.

GT: Such as?

DG: Things like continued support for service and maybe even free service. We have a perceived need difference. People in Asia especially have been used to having very close contact with their suppliers and getting very good care from them. Since we're the outsiders, we have

to learn more about that culture and can't just deliver a product that's acceptable to the U.S. or to Germany or to Italy. We're too used to saying, "But it worked fine here, or Ford was happy with it. Why isn't Toyota happy?"

Maybe the biggest difference is the length of time that Asian companies and customers take to get to know their suppliers. They want to know who you are and what their future is with you. That's

why very often it takes months and years to develop a trusting relationship. They want to see what your endurance is. Are you going to be there in good times and bad times? What we can't do is treat export markets as, "Oh, by the way, business is bad in the U.S., so let's ship our products to Asia," and when business gets busy in the U.S., you turn the faucet off on them. That's what they're afraid of.

GT: Talking about domestic customers, have you seen a change in their demands in recent years?

DG: Worldwide, but especially lately in North America, our customers are demanding higher quality, faster cycle times, better maintenance and support and lower prices. That means, if you have the lowest price machine with the highest quality and the shortest delivery time, you have a very good chance of getting the order because the differences in high-quality manufacturers are not that great. The difference between us is know-how. Support of your product means service and maintenance reliability. Customers want 98 to 99% uptime. So, we're looking to have products that take less floor space, have higher output per unit and full statistical runoff and acceptance.

I think the biggest thing today is to have a system. We don't just deliver a machine, we deliver a unit, a system that is capable of producing a part statistically to a customer's requirements. Ten or fifteen years ago the large companies bought a gear cutting machine from one place, cutting tools from another and automation from a third supplier, and they put it together on the floor. Today, they don't have the people or time to do all of that work themselves, so they are putting all that burden on the supplier.

What that means for us as suppliers is that we have to provide all of the things necessary to supply the complete system. You can't just build a gear-cutting machine any more; you have to build the tool that goes with it. We make our own tooling, we make our own automation, we make our own software. The whole idea is to be self-sustaining, vertically integrated within our process capability so we can deliver a complete package to our customer.

The situation is not unique to North America. It's the same all over the world. There's a definite reduction in our customer base of specific knowhow. They don't want to have all these specialists sitting around. What they are saying is, okay suppliers, you have to do that for us.

Our Gear Dressing Discs Give You European Quality



With U.S.A.-made Turnaround

Tired of holding up production of your high quality gears while you wait for overseas quality diamond dressing discs? Wait no more. Winter's premier quality diamond dressing discs are manufactured right here in America, in a state-of-the-art

facility in Travelers Rest, South Carolina. That means immediate access to the world's finest quality dressing discs for your Reishauer SPA, Fässler DSA, Okamoto or Csepel dressing units.

You won't have to go overseas when your dressing discs need repair, either. Our sets of dressing discs are offered two ways: sintered, randomly distributed diamond, or plated, single layer, randomly distributed diamond. We offer

a full range of standard modules and diametral pitches. If you require a non-standard module a special modification, we can handle that, too. All in record U.S.A. time.



U.S.A. - South Carolina Ernst Winter & Son, Inc. P.O. Box 1006 • Travelers Rest, SC 29690 (803) 834-4145 · FAX (803) 834-3730

GT: It's expected?

DG: It's demanded. But this systems approach is so expensive that smaller companies can no longer afford to invent or innovate. They either have to copy or wait for somebody else to do it and have a look-alike unit or go out of business, merge, acquire or be acquired. The best solution is to be in control.

GT: How do you stay in control with such a diverse customer base?

DG: We used to think there were only a very small number of real customers. But do you know what we found out when we bought Barber Colman? There are almost 4,000 companies making gears in North America. There are something like 15 to 20,000 companies making gears worldwide. Now, not all of them are going to buy \$500,000 hobbing machines or million dollar gear grinders, but all of them buy tools. What we found out is that this customer base is far more vast than we ever imagined and that we better learn how to get into it and understand it.

How do you get to these 15,000 to 20,000 customers? Small niche companies have to create synergy through acquisition, merger or joint ventures. Companies will get acquired, merge or simply go out of business. There's also the issue of absolute cost. If you can amortize the cost of buying hundreds of control packages, then you have a better bargaining position than a guy who buys 20 controls. He has more software development to spread over that cost. I think there will be shrinkage in the gear market both from our customer base and our supplier base.

Also, tool, machine and productivity technology all say we will make more pieces with fewer units of equipment. We will make more pieces with fewer tools. The tool may be more expensive, but there are going to be fewer units, so the market shrinks again. It gets smaller and harder to divide that up.

GT: Is the machine or the tool driving technology and productivity today?

DG: In this technology chase, it's very difficult to say which is leading right

now. More changes have taken place, especially in gear manufacturing technology, in the last five to ten years than took place in the last fifty years. We saw machines at IMTS cutting without coolant. We and some of our competitors had machines cutting with carbides, cermets, and titanium carbonitrides. At the Milan Tool Show in Europe, we saw machines with no gears and extremely high speeds-6,000, 7,000 rpms.

Machine and related tool technology is changing so rapidly today that it scares people. It's like the computer industry. When do you buy the new laptop? Do you wait for the technology to get there? Because if you wait, you'll never buy it because a week after you buy one, it will be obsolete.

On the other hand, all these technological things are great in laboratories, but if you can't use them in a day-to-day

TURN YOUR "RED LINER" AROUND

WITH OUR COMPOSITE GEAR **ANALYZER®**



- ▼ TOTAL COMPOSITE VARIATION
- MAXIMUM TOOTH TO TOOTH COMPOSITE VARIATION
- ▼ TEST RADIUS
- **RUNOUT**

YOUR RED LINER NEVER TOLD YOU THE COMPLETE STORY NOW YOU WILL GET EVERY DETAIL.

PC-20 CGA®

A Proven Design with Todays' Technology



PROFILE ENGINEERING INC. 100 River Street Springfield, VT 05156 802-885-9176 Fax 802-885-6559



When quality and time are critical.

Ground gears with the quality you demand for close-tolerance applications plus the turnaround you expect from conventional manufacturing.

Then you've never heard of Niagara Gear.

We use the latest grinding wheel technologies and all electronic Reishauer gear grinders to reduce cycle times without sacrificing quality.

Our ground spur and helical gears:

- · Result in less scrap and inspection time to reduce costs and production delays
- · Meet your most demanding requirements for higher loads, faster speeds and quieter operation
- Never sacrifice quality and are manufactured to AGMA Class 15 with crowning

More than 80% of our customers are Fortune 500 companies. Let us quote on your next ground gear requirement and you'll see why.

FAX: (716) 874-9003

941 Military Road • Buffalo, NY 14217 TEL: (716) 874-3131



CIRCLE A-28 on READER REPLY CARD

operation in an industrial environment, they are no good. If you can't bring them in at a cost per piece that is attractive to the customer, they are also no good. We can generate the most fantastic workpiece with the highest productivity and quality available, but it might be at a cost that is not acceptable.

We need to work more closely with our customers than ever before to find out what technology to bring them that they are willing to pay for. We used to say, "Here is a new process," and customers bought it. But today they are looking very closely at cost per piece of the tool, cost per piece of the machine, the life and amortization forces-they want to know life cycles. Years ago nobody cared about this.

GT: What do you think about the common suggestion that the American gear industry is in decline?

DG: I don't think the American gear industry is in decline. I think it is in consolidation. The American gear industry is just now coming to grips with the fact that it can't be only the American gear industry. It has to be an international, global player producing gear products for the world market. There will be fewer, but more capable companies who are global players.

There is a tremendous future for American gear manufacturers. We can produce high volumes of high-quality gears in small, efficient factories with a lot less equipment and far fewer people.

We have one advantage here in the U.S. right now in that we have a workforce very sympathetic to the necessity of improving our competitive capabilities worldwide. We have a workforce today that is the most productive in the world. Our tool factory here at Pfauter-Maag runs 24 hours a day, seven days a week. From a competitive viewpoint, I think we're poised to really take advantage of some things that we have that other companies friends don't have.

GT: What's the next step in gear manufacturing?

I think the next step will be small diameter-10" and under-hobbers,

shapers and grinders. These machines will be gearless. That means no index drives, no change gears, but they will have direct-driven spindles and highspeed capabilities. They will have a lot of flexibility. They will be easier and take less time to build. They will probably have more purchased parts. The whole manufacturing technology will change. You buy more and you assem-

You can't just build a gear-cutting machine any more; you have to build the tool that goes with it. We make our own tooling, our own automation, our own software. The whole idea is to be self-sustaining.

ble more. I think the whole life of the machine tools will change. If you go to the machine tool show today, it's hard to tell the difference between machines because they are all starting to look the same. So, I think smaller, gearless machines are going to be the biggest introduction of new technology, but they are the result of CNC controls and high-frequency spindle drives. O

For more information about American Pfauter, L.P., please circle Reader Service No. A-100.

Tell Us What You Think...If you found this article of interest and/or useful, please circle Reader Service Number A-101.

A Winning Strategy In Gearing Technology.



Four leaders in gear manufacturing technology have combined technical experience to provide gear makers an unparalleled resource for creating world class gear production capability.

We call it Sigma Pool. And the combined product range includes bevel gear cutting and grinding machines, gear hobbing and shaping machines, parallel axis grinding machines, gear measuring centers, and hob sharpening machines, as well as gear cutting tools. Plus automation of work handling, and even complete plant installations.

The result is a winning strategy for making gears of virtually any type to the highest quality levels, in shorter cycles, and at lowest practical per-piece cost. Contact Liebherr, 1465 Woodland Drive, Saline, MI, 313.429.7225.

Klingelnberg Oerlikon



Liebherr Lorenz

LEBHERR

CIRCLE A-8 on READER SERVICE CARD

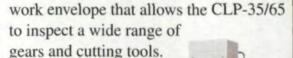


GIVE YOUR GEARS RED RING APPROVAL

With The CLP Series CNC Gear

Inspection Machines

The CLP-35/65 was constructed using proven design principles to provide unparalleled accuracy, reliability, and ease of operation. The patented detector head doesn't require referencing. The extended tailstock (31.5") and 16" of axial slide travel create a large





- Standard or customized analysis software with extended warranty
- Profile, lead and pitch inspection of internal and external gears
- PC-Based software and network ready
- ☐ PC-Bus industrial computer
- Precision worm drive work table
- All slides are direct drive, no belts
- Rigid probe head with safety device
- Compact design with small footprint
- ☐ Affordable

For more information on the CLP series, or the entire line of Red Ring products, contact:



National Broach & Machine Co.

Your Answer For Gear Manufacturing

17500 Twenty-Three Mile Road · Macomb, Michigan 48044 Phone: 810-263-0100 · Fax: 810-263-4571



TOUGH HOBBING PROBLEMS? LOOK AT WHAT RED RING

HOBBERS CAN DO FOR YOU.



6 MODELS OF FULL CNC HOBBERS TO COVER ALL YOUR HOBBING NEEDS

◆KA- 80

◆KA- 220

◆KN-150

◆KA-400

◆KA-200

◆KL-1000


OPTIONAL EQUIPMENT:

Auto hob & fixture changers Hob O.D. measurement Workpiece O.B.D. compensation Workpiece runout inspection

Features:

- ☐ FANUC series 16MB controls
- → FANUC digital AC SERVO drives and Spindle Motor
- → Absolute encoders/No reference point return
- Programming is simple.
 No previous experience necessary
- ☐ Precision worm drive work table
- Quick change hob arbor clamping arrangement
- Compact design with small foot print

For more information on the CNC HOBBING line, contact:



KA-400 with optional RING LOADER

National Broach & Machine Co.

Your Answer For Gear Manufacturing

17500 Twenty-three Mile Road • Macomb, Michigan 48044 Phone: 810-263-0100 • Fax: 810-263-4571



Continuous Quality. Sound Performance.

There's only one way to ensure that the gears you produce will always deliver superior and quiet performance. Make sure they're bred from quality stock.

Dura-Bar® continuous-cast gray and ductile iron performs like free-machining steel with an important added bonus – quieter operation.

Like steel, Dura-Bar can be austempered, through-hardened, flame-hardened, or induction-hardened for added wear resistance. But the superior vibration-dampening characteristics of Dura-Bar make for quieter running gears. And Dura-Bar is 10% lighter than steel.

Dura-Bar round bars are available in diameters ranging from 5/8" to 20" and lengths of 6-20'. So you won't need to make major changes in your machining equipment. And our extensive inventory means Dura-Bar is available now – when you need it.

When it's quality material, quiet performance, and quick delivery that count, look to continuous-cast Dura-Bar for your gear production needs.



1-800-227-6455 • 815-338-1549 (FAX) • 2100 West Lake Shore Drive, Woodstock, IL 60098-7497

Come see us at Gear Expo, Booth #609.

QS-9000 Rules

The 500-lb. Gorilla Speaks, and Suppliers Will Have to Listen

Nancy Bartels

eady or not, QS-9000 is here. If you are a first-tier supplier to one of the Big Three automotive companies, you've already heard that compliance with this new quality standard is now an entry-level requirement for doing business with Ford, General Motors and Chrysler. If you're a secondor third-tier supplier, you can expect the ripple effect of this new standard to hit your company one way or another.

Exactly how big those ripples will be is still open to dispute, but, make no mistake, for the foreseeable future, OS-9000 is the standard to meet for doing business in the automotive industry.

Heavy truck manufacturers Freightliner, Mack, Navistar, Paccar and Volvo have also adopted the standard, and other major automotive players are expected to fall into line.

What is QS-9000?

QS-9000 is the industryspecific adaptation of the ISO 9000 standards for the North American auto industry. It will apply to all first-tier suppliers; that is, companies selling components to be used or installed directly in the products of the Big Three automakers. It has as its nucleus the 20 points covered in the basic ISO 9000 standard. In addition to this framework are ! he says.

industry-specific and customerspecific requirements that suppliers must meet.

One of the most significant differences between QS-9000 and earlier Big Three quality plans is that QS-9000 is geared toward an external, third-party audit of quality procedures. Both Chrysler and GM are demanding a third-party audit. While Ford does not at the moment, it is expected to fall into line within the year. This means that now suppliers will have to pay for outside certification instead of relying on audits provided by the customer.

An important difference between ISO 9000 and QS-9000 is the requirement of the automotive standard for "continuous improvement." Under ISO 9000, all you have to do is document your present procedures, good or bad. On the other hand, QS-9000 requires a regular, documented procedure for addressing the question, is there a better way to do this process?

Another difference is that QS-9000 is "documentationdriven," says Mark Jagger, vice president-quality for Eagle Picher's Hillsdale Automotive Division. Under the new standard, "if you can't provide documentation for a process, it never happened,"

QS-9000 also pays more attention to procedures. According to Michael Kerwin, director of quality and productivity for The Gleason Works, ISO 9000 sets certain quality standards, but QS-9000 also mandates the processes you must use to achieve them.

Why QS-9000?

The rationale behind the standard, from the point of view of the automakers, is twofold. First, it is an attempt to address supplier concerns about the difficulty of meeting different criteria for each automaker. Designed to replace the previous company standards like Q1 and Pentastar, OS-9000 is a plan to bring significant commonality to automotive quality requirements for suppliers.

The reason the Big Three did not simply adopt ISO 9000 as their standard was the concern that certain issues important to the industry were not covered. Curtis Davis of Perry Johnson, Inc., providers of quality systems management, consulting and training services, says, "The Big Three felt that in some respects, to merely adopt ISO 9000 would be taking a step backward in terms of their quality requirements."

Outside observers suggest other motives as well. Under



Managing a business today is hard work. Let Management Matters lend a hand. Tell us what management matters interest you. Write to us at P.O. Box 1426, Elk Grove Village, IL 60009, or call our staff at (708) 437-6604.

Nancy Bartels is Gear Technology's senior editor.



PRECISION TESTING



METALLURGICAL

Has the gear industry experience you can depend upon for expert problem solving and failure analysis.

Our engineers have the thorough experience in all phases of metal fabrication and processing needed to solve your tough challenges.

Fast & Friendly National Service

- Metallurgical Testing
- · Research
- Failure Analysis
- Consulting

For a free brochure or quotation



Call (312) 528-9830

4201 N. Ravenswood . Chicago, IL 60613 FAX (312) 929-0773

CIRCLE A-13 on READER REPLY CARD

in one GEAR DESIGN SOFTWARE

diseng v1.1

Is the first gear design software that really designs and not just calculates.

diseng v1.1 Is really easy to use in your PC, because it permits achieving high performance results since it is also a research tool for analyzing the influence of each single parameter variation

diseng v1.1 Also has preliminary dimensioning program presented as a spread sheet.

in the results.

diseng v1.1 Has standard English and metric unit systems included

CIATEQ-USA

2997 Franks Road Huntingdon Valley, PA 19006 USA

Phone: 215-938-8900 Fax: 215-938-8980

How does it work?

FIRST

You define for each parameter, such as ratio, center distance, pressure angle, etc., a convenient set of values that you are really able to use.

SECOND

You define your performance needs regarding Pitting Life, Bending Life, Scoring Probability, Reliability Level and Operating Conditions.

THIRD

You wait a few seconds until diseng@ finds out the best solution within your particular possibilities.

> Demo & Full Demo Disk Available"



MANAGEMENT MATTERS

the new system, the cost of the audits will be borne by the suppliers rather than the Big Three. Charles Brannen, vice president of Overton Gear & Tool, points out that QS-9000 is a mechanism to cut internal costs for the Big Three. Under this system, they can be assured of getting the parts they want without having to go through the internal costs to get them.

Davis also suggests that a certain level of "politics" went into the new standard. "The Big Three view themselves in a world of their own, and they wanted their own standard," he says.

The Good, The Bad & The In-Between

Regardless of the motives driving QS-9000, it has a great many fans. For many who are implementing the standard, the key advantage is the discipline it instills. Says ISO 9000 consultant Ralph Teetor, "OS-9000 documents what works. It's a way of keeping track of what you should be doing anyway-documenting processes, auditing reality against the document and taking corrective action where needed."

Charles Brannen takes a dual position. As current president and spokesman for AGMA, he takes no position

Coming Attractions: TE-9000

Not being a first-tier Big Three supplier does not let you off the quality standard compliance hook. In the works is a Son-of-QS-9000 standard for suppliers of tooling and equipment, tentatively called TE-9000.

Few specific details are known about TE-9000, although bootleg copies of draft versions are in circulation. The official version may be released as early as the end of 1995.

Those who have seen draft copies say that the structure of TE-9000 will be similar to QS-9000; that is, it will be in three sections, with ISO 9000 as its core and industry- and customer-specific requirements in addition. One difference from QS-9000 is that TE-9000 seems to place more emphasis on self-certification. There is also a sense that requirements may be a bit looser, with the question of how critical this component is to the end product being an important criterion for deciding the details of certification. These views, of course, are all preliminary and may change when the actual standards are released.

According to Chrysler spokesman Russ Jacobs, companies affected by TE-9000 will be notified by mail and sent a packet containing a copy of the standard, deadlines for compliance and details about training and implementation programs and seminars.

Many major players in the gear machine and tooling sectors, including Gleason, Pfauter-Maag and Star Cutter, are already making plans to qualify for TE-9000.

at all. AGMA's view is that seeking certification must be an individual company decision. On the other hand, as vice president of Overton Gear and Tool, which is seeking QS-9000 certification, he sees real benefit in the required documentation.

"It's very helpful in terms of knowledge transfer," he says. "When a new employee comes on, we can show him the documentation and say, 'Here's your job. This is how it's done.' It makes sure a lot of things don't fall through the cracks. It also gives that employee the chance to question why things are done the way they are. That in itself leads to a kind of continuous improvement."

The Gleason Works' Mike Kerwin says that in spite of the cost of outside auditors, the QS-9000 system is easier than dealing with separate standards for each customer. "There's more consistency. You only have to deal with one assessor. Even if you have to pay one outside auditor, it's still cheaper than having to provide help for all the individual company auditors."

John R. S. Wendland of Eagle Picher's Gasket Division is "very enthusiastic" about QS-9000. "It's a wonderful opportunity to grow . . . to step back and look at the business, to see how we're really doing things."

Still, there is a downside. In spite of promised savings, costs remain an issue. Registrars are charging between \$800 and \$1200 a day for audits, which can last anywhere from four to 21 days, depending on a company's size, according to Robert Armstrong, QS-9000 operations manager for Lloyd's Register Quality Assurance. And these numbers do not include internal costs incurred in getting ready for the outside auditors or yearly reassessments.

Some observers think that QS-9000 is hard on smaller suppliers. It was written with high-volume parts manufacturers in mind. Jeff White of Reef Gear, another company seeking QS-9000 certification, says documentation requirements are especially hard on smaller firms. John Wendland suggests that keeping track of QS-9000 documentation could be a full-time job for one person, not a task that can be shuffled off on secretaries to do "when there's time." That alone could be a hardship for a smaller firm. Dan Phebus, director of quality for Fairfield Manufacturing, speculates that the effect of QS-9000 may be to limit the number of small suppliers in the market.

Other, more immediate problems also require attention. Many see a danger in the customer-specific portion of the standard. While people like John Shea, corporate QS-9000 spokesman for GM, insist that the company-specific portions of the standards are not too divergent, others are concerned that Big Three insistence on these procedural differences puts suppliers back where they were before the standard was imposed-trying to meet three separate sets of customer standards.

An ancillary concern is what QS-9000 means for the whole ISO 9000 movement. On the one hand, QS-9000 certification includes an automatic ISO 9000 award as well. But Charles Brannen questions what will happen if other industries follow suit



3860 N. River Road • Schiller Park, IL 60176

For More Information Call

1•800•860•1631

The Companies Of **Process Industries**

CIRCLE A-15 on READER REPLY CARD



CIRCLE A-16 on READER REPLY CARD

SPIRAL BEVEL GEARS



Spiral & Straight Bevel Gear Manufacturing. Commercial to aircraft quality gearing. Spur, helical, splined shafts, internal & external, shaved & ground gears. Spiral bevel grinding.


Mil-I-45208 • Mil-STD-45662, SPC

MIDWEST GEAR & TOOL, INC. 26069 Groesbeck Hwy. Warren, MI 48089



CONTACT: **CRAIG D. ROSS** (810) 776-7580 FAX (810) 776-2322

CIRCLE A-17 on READER REPLY CARD



and non-standard to all current U.S. and European specifications. TiN coating and stock hobs available. Write for our free brochure.

INDUSTRIES

1650 Sycamore Ave., Bohemia, NY 11716 516-567-1000 • FAX: 516-567-1355

ALSO MASTER GEARS AND SPLINE GAGES

CIRCLE A-18 on READER REPLY CARD

MANAGEMENT MATTERS

with individual standards. What then happens to the idea of one, universally accepted criterion for assessing quality? "That could put the supplier back in the position of having to meet all kinds of different standards," he says.

On the other hand, Dan Phebus predicts that over time, the differences may level out. He points out that the Big Three also need to reduce costs, and demanding all kinds of special documents and procedures is expensive for them as well as for their suppliers.

Amy Zuckerman, author and ISO 9000 expert, is also concerned that the growth of industry-specific standards will complicate developing an international registrar agreement and will also lead to lots of duplicated efforts.

Suppliers should also be aware that many automotive customers don't require QS-9000, but have their own sets of requirements. The Japanese automakers, for example, have not signed on. Dan Phebus asks, How do you justify one quality system that includes PFMEAS, control plans, etc., when all customers do not demand this level of documentation.

QS-9000 also puts pressure on first-tier suppliers to demand the same level of quality from their suppliers that the Big Three is now demanding of them. John Wendland asks, "How do we cascade this system down the supply chain? How do we handle small shops, people who are good, trusted suppliers, who are not geared up for this kind of elaborate q.c. system?"

Another concern is whether or not QS-9000 is just another "flavor-of-the-month" system that will be obsolete in five years. Although some in the industry express this concern, and, in truth, there is nothing to prevent the Big Three from changing their minds, most people we spoke with feel reasonably confident that Ford, Chrysler and GM are in for the long haul on QS-9000. They have invested a great deal of time and money in developing this standard. Furthermore, because ISO 9000, which is internationally recognized, is at the core of OS-9000, there is additional motivation to go with this framework.

Finally, QS-9000 is by no means cast in bronze. It is already into a first set of revisions, with more to come. Some of these revisions are welcome. Fred Teetor of FOS points out that the original standards contained a number of demands that were, "nuts, self-serving and stupid." As time goes on, many of these will fall by the board. On the other hand, the changing nature of the standard is just one more concern for suppliers.

To Jump or Not

And where does this leave the supplier wanting to deal with the Big Three? How serious are they? Is there a way to do business with them and not have to go through the elaborate, expensive set of QS-9000 hoops? Yes and no-mostly no.

As little as six months ago, many suppliers were hoping the whole thing would go away; that when push came to shove, there would be a way to avoid certification. That view is changing. Everyone we spoke to concurs that the Big Three are very serious indeed about requiring certification. As Jeff White puts it, "If you're going to play, you're going to have to be part of the team."

However, there may be some exceptions to this rule. Price is still going to be an important factor in determining who gets Big Three business. As Dan Phebus points out, "Quality is only one-third of the procurement triangle. Delivery and price are still factors, and it's possible the Big Three will still count them as much as certification." Furthermore, if you're in the fortunate position of providing a unique product that is not easily obtainable elsewhere, you may have some wiggle room.

On the other hand, no one recommends betting the Big Three will change their minds about QS-9000. Even vocal critics like Ralph Teetor recommend getting your company ready internally for a QS-9000 audit now, even if you wait until it's absolutely necessary to get certification.

Time Crunch

But don't wait too long. GM and Chrysler are requiring certification by the end of 1997 at the latest. Ford wanted its suppliers ready for a selfassessment upon receipt of OS-9000 documents in June of 1995. In the meantime, according to Rick Clements of the National ISO 9000 Support Group, presently only 24 companies are authorized registrars, although this number will increase. That's 24 companies to audit 21,000 auto industry suppliers.

Under those circumstances, a bottleneck in the certification process is almost inevitable. In order to avoid being at the end of a long waiting list, your company should be involved in talks with potential registrars now.

Not being a first-tier supplier doesn't entirely let you off the hook either. If you're a supplier to a company going through a QS-9000 audit, it's wise to be in conversations with it to find out what the trickle-down effect, if any, of this new system is going to be on your procedures.

Don't Panic

On the other hand, it's important to keep QS-9000 in perspective. You may not need OS-9000 certification at all. If your particular customers don't require certification, the entire issue is irrelevant. Furthermore, if you've already qualified for ISO 9000 or one of the earlier Big Three quality standards, you're already well on the way to QS-9000 certification. Even if you've done neither, but have a good, documentable quality system in place, qualifying should not be an intolerable burden.

Good planning will go a long way toward easing implementation. Conversations with your customers now and a self-assessment of your current quality system will give you an idea of what you need to do.

Finally, remember that whether it's ISO 9000, OS-9000 or some other quality standard, these kinds of documentable and procedurally driven programs are the direction in which the industry is going. If your customers aren't demanding one now, they probably will be in the future. Whether you seek certification or not, now may be the time to pull up your socks and begin preparing your company to meet these kinds of customer demands, O

Tell Us What You Think...If you found this article of interest and/or useful, please circle Reader Service Number A-102.

PROCESSCEAR

GRINDING SERVICE



Let Process Industries, a leader in the manufacture of Custom Gears, do your gear grinding for you!

Using Reishauer RZ-300 and AZA's, Process Gear can finish-grind external gears per your specifications:

Capabilities Include: 4 DP to 48 DP 7 Tooth and Up Up to 12" OD

CNC Gear Analysis provides documentation of gear quality as well as in process control.

Call today and let Process Gear put their 50 years of gear production experience to work for you.

Please call 800-860-1631 today, for more information, or FAX your prints to 708-671-6840.

3860 N. River Road • Schiller Park, IL 60176

For More Information Call 1•800•860•1631

The Companies Of **Process Industries**

CIRCLE A-19 on READER REPLY CARD

For GEARS



Custom designed hydraulic expansion tools to meet your high precision gear processing needs.

Distributor Inquiries Welcome



tel 919.954.1752 fax 919.954.1869 2925 Huntleigh Drive Raleigh, NC 27604

CIRCLE A-20 on READER REPLY CARD





Trade shows can be exhausting.

You work hard all day, meeting people, wheeling and dealing, walking the aisles. After a long day of working the show, sometimes you just need to relax for awhile. With Gear Expo '95 fast approaching, Gear Technology has gone ahead and done some of the legwork for you. We've come up with some places to go and things to do that have absolutely nothing to do with gears.

For starters, you'll need someplace to eat. We spoke with our Indiana correspondent, "Dave," to find out the best places for good Hoosier food. Dave says you can find good eats at the following restaurants, all located within walking distance or a short cab ride of the Convention Center.

- · Iaria's Italian Restaurant. This is a "pretty good Italian restaurant" that's off the beaten path, on the Southeast edge of the downtown area, says Dave. The tourists don't know about it, so it's where the locals go for good pasta. 317 S. College Ave.
- · St. Elmo's Steakhouse. A very nice steakhouse, with very nice prices, so bring your expense accounts. Also, this restaurant is "cigar-friendly" for anyone interested in lighting up a stogie after dinner, says Dave. 127 S. Illinois Ave.
- · Shapiro's Deli. At this cafeteriastyle eatery, you can request your

favorite deli meats on your favorite deli breads with your favorite deli spreads. Dave's review: "Not a quiet dinner by any means, but it's good food," 808 S. Meridian St.

- · Rick's Cafe Americain. If you're tired of fast food and eating on the run, this is a sit-down restaurant that's basically a "fancy hamburger place," (with somewhat fancy prices) Dave says, but the menu has a wide selection, and the food is very good. Located in Union Station.
- · Sports Bar. For night life, Dave recommends the bars on Meridian Street near Union Station. The Sports Bar features several individual connected bars, each with it's own variety of live music. 225-233 S. Meridian.

Fun Facts About Indy

- · Population: 818,000, the 12th largest U.S. city.
- Average Temperature in November: 41.8°F
- Taxi Fares: \$2.70 for the first mile, \$1.80 each additional mile (prices may vary).
- · Approximately half the population of the U.S. is within a day's drive of Indianapolis.

Cool Places Within Walking Distance of the **Convention Center**

- · Indianapolis City Center. A 13by-13-foot model of the downtown area comes alive at the touch of a button to give you the highlights of the city. More than 300 free maps, schedules and brochures are available. Also has a souvenir gift shop. On Capital Avenue, across from the dome.
- · Circle Centre. The city's newest shopping center opened in September with approximately 100 stores on 4 levels. The center is connected to area hotels and the convention center by skywalk. Also features the Artsgarden, an 8-story glass rotunda suspended over the street. Two blocks East of the convention center on Maryland Street.
- · The Indiana State Capitol. Tour the Indiana Supreme Court and the House and Senate Chambers. Feel the history. Across from the convention center.
- · Union Station. Built in 1888, this was America's first union railway depot. Recently renovated with 20 fast food restaurants, seven full-service restaurants and 45 specialty shops. Connected to the convention center by skyway, through the Crowne Plaza Hotel.

Hot Times In Indy While You're Here

November 9-11 — Bands of America. Grand Nationals high school marching band competition. At the RCA Dome, (800) 848-BAND.

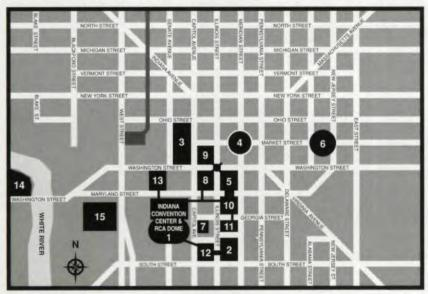
November 10 — Sacramento Kings at Indiana Pacers. Market Square Arena, (317) 263-2100.

November 10 — Winterland Christmas display begins. A drive-through park featuring more than 400 themed, lighted displays. More than 2 million lights will decorate a 21/2-mile drive. At the Indiana State Fairgrounds, (317) 927-7500.

November 12-15 — Gear Expo '95. Meet gear enthusiasts and professionals from around the world. Be there.

November 13 — Victorian Christmas display begins at the President Benjamin Harrison Home, (317) 631-1898.

November 18 — Carquest Dodge Monster Drags. Don't miss this exciting monster truck action! At the RCA Dome, (317) 236-6515.



Key to Buildings

- Indiana Convention Center & RCA Dome
- 2. Union Station
- 3. Indiana State Capitol
- 4. Monument Circle
- 5. Circle Center Mall
- 6. Market Square Arena
- City Center
- 8. Hyatt Regency Hotel
- 9. Embassy Suites Hotel 10. Canterbury Hotel
- 11. Omni Severin Hotel
- 12. Crowne Plaza Hotel
- 13. Westin Hotel
- 14. Indianapolis Zoo

15. Indianapolis Indians Baseball Park

SAVE WARRANTY COSTS WITH Amorphatec® Ceramics

7 TIMES GEAR LIFE

DiamondBLACK coated gears have provided 7 times the gear life vs. uncoated.

93-95Rc HARDNESS

LOW TEMPERATURE Applied at under 250°F

AMORPHOUS STRUCTURE

No chipping. cracking & peeling

HIGH ADHESION Will not transfer

AFFINITY FOR LUBRICANTS

CHEMICAL RESISTANT

Impervious to most harsh chemicals, acids and bases

UNIFORMITY

Surface replication with no build up (2 µm)

TEMPERATURE RESISTANT TO 2282°F

> EXTREMELY THIN (80 Millionths)

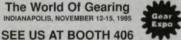
US & FOREIGN PATENTED

......



P. O. Box 190 100 Somerset Drive Conover, NC 28613-0190 1-800-368-9968 FAX 704-322-4636

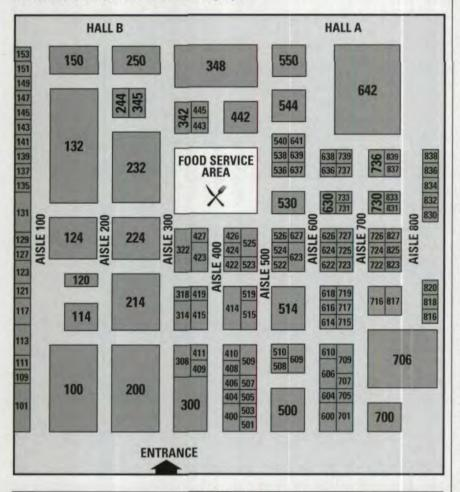
The World Of Gearing INDIANAPOLIS, NOVEMBER 12-15, 19



CIRCLE A-23 on READER REPLY CARD

GUIDE TO THE GOODS

Gear Expo '95 promises to be the biggest show ever put on by the American Gear Manufacturers Association. The following Gear Technology advertisers are exhibiting at the show. All booth and exhibitor information valid as of 9/25/95.



SHOPPING THE SHOW

Booth #100 - American Pfauter, L.P., will introduce to North America the unique Pfauter P100 wet/dry hobbing machine. Also in the booth is the Zeiss Höfler ZP400/630 gear measuring system and the Kanzaki gear shaving machine. Kapp-Coburg will display a unique grinding module for topological gear grinding. Pfauter Maag Cutting Tools, L.P., will display its complete line of hobs, shaper cutters and form cutters. The company will show its new TiN, TiCN and TiAlN coating unit.

Booth #101 - Sunnen Products Company will feature its EC-3500 high production honing machines for the sizing and finishing of gear bores. In addition, visitors will see the CGM-5000 Krossgrinding® System for precision gear honing and bore sizing.

Booth #121 - Nye Lubricants, Inc., a manufacturer of specialty lubricants for more than 150 years, will be exhibiting a line of synthetic gear greases and oils. Visitors can stop by and ask about Nye's exclusive ultra-filtration service for contaminated greases and oils.

Booth #124 - Fellows Corp. Representatives will discuss the increasing integration of CNC capabilities into their unique Hydrostroke gear shaping machines to optimize feed rates and production cycles. Also featured will be the Fellows line of cutters.

Booth #127 - Perry Technology Corporation specializes in shaped internal and external helicals, face gears, aircraft splines cut in exotic materials, short leadtime prototypes, helical broaching and copper and graphite gear electrodes compensated for shrinkage and overburn.

Booth #131 — Welduction Corporation. Meet Pat Anderson, Gil Traverse and Dan Williams from this manufacturer of induction heat treating equipment. They will discuss induction heat treatment of gears, sprockets and splines and how you can manufacture complete turnkey systems with cell-type concepts.

Booth #132 - The Gleason Works. The Gleason exhibit has a theme of "Process Flexibility for Spur and Helical Gears." It features the new Phoenix 200GH CNC hobber for gears up to 205 mm OD, the TAG 400 gear grinder and the latest Hurth CNC shaving machine. Process options such as wet vs. dry hobbing and contour dressing for gear grinding will also be addressed at the booth.

Booth #150 - Reishauer Corporation is unveiling its newest large machine, the RZ 820. The machine includes many new features that the company says will improve quality, reduce setup times and reduce grinding times by as much as 20-25%.

Booth #200 - Star Cutter Company will exhibit a complete line of hobs and shaper cutters, including carbide hobs for dry cutting. Also on display will be its thin-film PVD coatings, such as TiN, TiCN and TiAIN. The booth will feature a universal CNC sharpening machine, model #UTG-600, with demonstrations of hob, shaper cutter and broach sharpening.

Booth #214 - SU America Inc. will feature the SCT3 universal gear chamfer/ deburr machine, along with master gears and SU America's full line of gear cutting tools, including chamfering tools, deburring tools, hobs, shaving cutters and shaper cutters. In addition, visitors will be able to see worms, screws, rotors and internal and external gears ground on SU America's CNC grinding machinery.

Booth #224 - American Sykes Company will display its model AMS-250-1AL gear metrology system, which allows noncontact motion of its measurement axes through the use of aerostatic bearings. In addition, the booth will feature James deburring and chamfering systems and American Sykes' full line of gear cutting tools.

Booth #232 - M & M Precision Systems will show how its line of gear inspection machines can be networked with an off-site PC for SPC and data gathering. In addition, M&M will introduce a new version of its machines with a smaller footprint, and the Master Gears/Spline Gages division will show a new dimensions-over-pins gage.

Booth #244 — Oberlin Filter Company will demonstrate a completely automatic filtration system for oil, water-based or synthetic coolants that company officials

Wind

Energy with a Future

More and more wind turbines are being used around the world to supply us with economical electric energy, without harm to our environment.

TACKE ...

The requirements placed on wind turbine drive systems are extraordinarily high. They must be compact and operate with absolute reliability. Noise must be held to a mere whisper.

Today, most of the gears used in wind turbine drive systems are ground on HÖFLER machines. They satisfy all the special requirements to the industry's fullest satisfaction.

HÖFLER gears, quiet as a whisper.

HÖFLER Corp. P.O. Box 127 Sky Manor Rd. Pittstown, N.J. 08867 Phone: (908) 996-6922 Telerax: (908) 996-6977

HÖFLER GmbH P.O. Box 0452 76258 Ettlingen Germany

Phone: -49-7243-599-0 Telefax: -49-7243-599-165



say improves quality and reduces "cake" disposal, media usage and coolant replacement costs. The system is applicable to gear grinding, surface grinding, creep-feed grinding and related operations.

Booth #300 - GMI will display gear deburring machines utilizing wheels and brushes. In addition, the booth will have gear cutting tools, including bevel gear tools, hobs, Maag cutting tools, shaving cutters, etc., and special tools for hard gear finishing machines, including honing wheels and diamond dressing devices.

Booth #318 - Gear Technology. If this isn't your very own copy of Gear Technology, stop by and fill out a qualification form for a FREE subscription. We'll have extra copies of the November/December Show Issue and a limited quantity of the September/October Buyers Guide. Stop by and say "Hello" to our entire gear gang.

Booth #348 - Mitsubishi Machine Tool presents its MMT (Minimum for Maximum Thru-put) technology, featuring the GD20CNC Gear Hobber with simplified setup by quick-change tooling and

rigid construction for maximum cutting capabilities. The FB 30 CNC Gear Shaver and the TC 8 BCNC Turning Center will be on display.

Booth #406 - Diamond Black Technologies. Increase power density, increase gear life and reduce warranty costs using Diamond Black's high volume physical vapor deposition process for boron carbide. According to company representatives, this process can extend the life of gears sevenfold at 50% of the cost of grinding.

Booth #414 - American Gear Manufacturers Association, the sponsor of Gear Expo '95, is an organization for the manufacturer of gears and gear products and those with a direct interest in the engineering and application of gears and flexible couplings. Representing 350 international companies, AGMA develops standards for ANSI and is an active participant in ISO.

Booth #415 - Multi-Arc Inc. is a leading supplier of physical vapor deposition (PVD) coatings, technology and equipment. Stop by its booth to learn more about ION BOND® coatings, which provide increased wear and corrosion resistance to industrial cutting tools, metal forming dies, plastic molds, wear parts and medical devices.

Booth #422 — Niagara Gear Corporation. On exhibit will be illustrations of its state-of-the-art gear grinding equipment, including the Gleason TAG-400, enlarged Cpk charts and other SPCrelated systems. Visit the booth to receive free golf tees and a chance for Top Flite golf balls or the grand prize of a genuine "Big Bertha" Callaway golf club.

Booth #423 — Sytec Corp./Benemac S.A. will feature Benemac cages, which accurately locate the pitch diameter of the gear and allow the machining of surfaces concentric and perpendicular to the P.D. The staff will be demonstrating hard turning of a gear on an OJUMA LCC15-2S, showing how the cages increase productivity and accuracy.

Booth #442 - Colonial Tool Group, a broaching tool manufacturer, will feature its complete line of broaching tools and spline rolling racks, including the company's new helical spline broaches. Also, the company will feature machine spindles and a turnkey setup for broaching keyways, internal gears and other parts.

Booth #500 - JRM International, Inc., will exhibit a Kesel CNC rack milling machine with auto leveling, Kesel high pressure centering and standard vises, Schrem hydraulic locknuts, Saazor inserted blade hobs and Baublys marking machines.

IF YOU CUT GEARS, **WE CAN SHOW** YOU HOW TO **CUT DOLLARS**

SAAZOR HOBS

- 7-10 Week Delivery
- More Regrinds/Hob
- No Need to Recoat
- Reduce Cost Per Piece
- Reduce Tooling Budget
- Reduce Tool Inventory

SCHREM HYDRAULIC LOCKNUTS

- Improve Gear Quality
- Improve Machine Life
- Improve Set-up Time
- Eliminate Injury

Come see us at Booth 500!

IRM International, Inc.

1214 Shappert Drive, Rockford, IL 61115 PH: 815-282-9330 FX: 815-282-9150

Booth #509 - WMW Machinery Company, Inc. will highlight its complete line of gear machinery, including gear generating and profile grinding machines from Niles (Germany), gear hobbing machines from HURTH MODUL (Germany) and gear hobbing and shaping machines from TOS CELAKOVICE (Czech Republic).

Booth #514 - ITW Heartland will show its complete line of inspection and burnishing equipment. Featured will be high-speed automatic inspection and burnishing machines, manual gear rollers, DOP units, computerized gear rollers and master gears.

Booth #523 - Amarillo Gear Co., specializing in spiral bevel gears, hypoid gears, right-angle pump drives and cooling tower fan drives, will have on display samples of its products, including loose spiral bevel gears, a cutaway right-angle drive and a segment from a 74" diameter ring gear.

Booth #524 - Bourn & Koch Machine Tool Co. will demonstrate its model 25H gear hobbing machine, which can hob gears of 1" diameter. The 25H is designed for high production of small gears or shafts. Bourn & Koch will also show other machines and capabilities.

Booth #525 - Profile Engineering, Inc., will demonstrate the PC-20 Composite Gear Analyzer®, a double-flank composite gear measuring instrument with a computer data acquisition and analyzing system. The PC-20 has a rotary encoder that monitors the circumferential position of the master gear. It can display center distance variations in either manual or automatic mode.

Booth #530 — Basic Incorporated Group is the national distributor for Wolf gear machines. Its product line includes shapers, shavers, hobbers, honers, test equipment and more. Basic also offers service for Wolf gear machines and other makes. Stop by the company's booth to see a program-controlled hobber, a 20" shaper, a 12" honer and various test equipment.

Booth #606 - Global Gear is an OE manufacturer of high quality, precision helical and spur gears. Representatives at the booth will discuss with you their "modern, flexible manufacturing systems" and how they strive to provide "the best value" and "ontime delivery."

Booth #609 - Dura-Bar. Continuous cast gray and ductile iron from Dura-Bar offers many advantages to manufacturers of gears. Dura-Bar's continuous casting process eliminates the scrap that results from shrinkage, porosity and tool wearing inclusions. Dura-Bar round bars are available in diameters ranging from 5/8" to 20".

Booth #614 — American Metal Treating Co. will be displaying sectioned single-tooth induction hardened gears. The company's capabilities include single-tooth contour hardening and submerged induction hardening using the Delapena process. Technical staff will be on hand to discuss your heat treat and distortion problems.

Booth #622 - Schunk Intec will have on display its line of precision hydraulic expansion arbors and chucks in standard and special designs, with repeatability of .00004" and TIR < .00012". Also, see custom designed tools, Schunk gripping systems and vacuum components and the TANDEM two-jaw clamping system which offers centering repeatability of .0004", available with integrated base plates and top jaws.

Booth #642 - Sigma Pool will demonstrate a range of gear production machines including the Liebherr LC 82 CNC hobbing machine, capable of dry cutting; the Klingelnberg PNC 33 CNC gear checking machine; and the Oerlikon L20 CNC lapping machine.



Forging partnerships of value in the gear market!

For over 75 years, Clifford-Jacobs Forging Company has been providing high-quality forgings to gear manufacturers throughout the world, with an unmatched level of customer satisfaction! For carbon, alloy, stainless steel or aerospace grade gear blanks and other components ranging in size from a few pounds up to 600 pounds and up to 30 inches in diameter, we can meet your toughest requirements. In addition, we offer design and

engineering services, heat treating, rapid turnaround on orders, and inventory storage facilities for JIT manufacturing. Call today - learn firsthand why we are "forging partnerships of value!"



P.O. Box 830 • Champaign, IL 61824 217-352-5172 • FAX 217-352-4629

Booth #700 - Höfler Maschinenbau GmbH will present its line of high performance, high accuracy gear grinding machines, including innovative gear grinding processes such as Höfler's deep feed grinding process-HDF. The booth will feature a variety of actual grinding examples, photographic material and process literature.

Booth #705 - Windsor Gear & Drive will display gears ranging in quality from AGMA 6 to AGMA 15 as well as several specialty gear drives, including a marine drive for a light-armored amphibious

vehicle, components from a drive unit used in electric vehicles and a helicopter camshaft with exotic gear work and cam grinding.

Booth #706 - National Broach & Machine Co. has plenty of new ideas for Gear Expo visitors. The SPIRALGLIDE broach tool offers increased tool life; the CNC BVT workpiece transfer broaching machines allow loading at either the top or bottom of the stroke; and the VBM pot broach features automatic pot changing. Also on display will be the KA-80 hobber

for hard finish hobbing and the RED RING gear checker.

Booth #715 - Merit Gear Corporation, a full service gear producer and manufacturer of custom powertrain components, specializes in spur and helical gears, OEM enclosed drives and ground gearing to AGMA class 12. Merit also has full service in-house heat treating, including NATCO submerged tooth-by-tooth contour hardening.


Booth #722 — Six Star Gears (Yieh Chen Co.) started manufacturing precision gears in 1975 and has become a leading gear maker in Taiwan. Its products include spur gears, helical gears, chain sprockets, straight bevel gears, worm wheels, splined shafts, pins, clutch flanges, gearboxes, gear pumps and gear grinding services.

Booth #726 - A/W Systems will present its line of finisher cutters with interchangeable blades for ring gear production. Made in the U.S.A., the complete finisher package includes bodies from 5" through 9" diameter, hardware and finisher blades designed and precision manufactured to be quickly exchanged as needed.

Booth #730 - Roto-Technology, Inc., will be demonstrating two machines-the standard RC-400-12 and the Micro-6 gear inspection machine. Both machines will run Roto-Technology's complete software library and both have the new rotary probe with an AGMA 15 level of accuracy. There will be other technological improvements and innovations, including testing fine pitch gear inspection with the Micro-6 and adding camshaft testing.

Booth #736 - Bevel Gears (India) Pvt. Ltd. manufactures spiral and straight bevel gears from 0.5 module to 20 module, with spiral bevel grinding capabilities. The company also provides complete gearboxes for applications such as machine tools, railroad equipment, mining equipment, automobiles, hand tools and others. Its booth will have samples of gears and gearboxes.

Booth #817 - Redin Corporation will demonstrate its dual-purpose cleaning and deburring machine. Without a cleaning process, the mixture of cutting oils and grinding dust created by deburring can cause problems for the finished part. Redin integrated the cleaning and deburring processes, using a self-contained filtration system. O



Amarillo Gear Company combines years of experience with quality materials and workmanship to create spiral bevel gears that are a cut above the field.

Amarillo builds high quality spiral bevel gears up to 100 inches in diameter for industries across the globe. Each set is manufactured for quiet operation and durability to suit the exact production requirements of our customers.

Contact Amarillo Gear about your custom application. You'll find a ready ear and a quick response to your needs.



P.O. Box 1789 Amarillo, Texas 79105 (806) 622-1273 TWX 910-898-4128/Amadrive FAX (806) 622-3258

ADVERTISER INDEX

For more information about a product or service advertised in this issue of Gear Technology, circle the appropriate number on the Reader Response Card and put the card in the mail.

Advertiser	Reader Service Number	Page Number
A/W Systems	44	53
AGMA	29	38
Amarillo Gear	33	28
American Pfauter, L.P.	1	IFC
American Metal Treating	75	54
American Gear	81	55
American Sykes	4	4
Aston Metallurgical	13	18
Barit International	72 30	54
Basic Incorporated Group Bevel Gears (India)	-	38 54
Bourn & Koch	73	4
Carbon City Products	52	43
Ciateq/Diseng	49	18
Clifford-Jacobs Forging	32	27
Colonial Tool Group	54, 55	43
Comtorgage Corp.	41	51
Detroit Broach	50	43
Diamond Black Technologies	23	23
Dura-Bar	12	16
Ernst Winter & Son	26	10
Forest City Gear	14	IBC
The Gleason Works	6	BC
Global Gear	37	40
GMI	7	5
Höfler		25
Inductoheat	11	48
ITW Heartland	38	40
JRM International	45,80	26,55
Liebherr	8	13
M & M Precision Systems, Inc.	5	2
M & M Precision Systems Spline Gages Div.	35	29
Manufacturers Technologies Inc.	61	44
Manufacturing Technology Inc.	60	44
Merit Gear Corp.	16,74	19,54
Midwest Gear	17	20
Mitsubishi	31	-6
Multi-Arc Inc.	56	43
National Broach	9,48,25	14,15,47
Niagara Gear	28	12
Nye Lubricants	57	43
Oberlin Filter	39	50
Parker Industries	18	20
PC Gears	70	54
Perry Technology Pfauter-Maag Cutting Tools, L.P.	42	51
Phoenix Gear	2,78 79	1,55
Proemx Gear Presrite	24	46
Pro-Gear	77	55
Process Gear	15,19	19,21
Profile Engineering	27	11
Redin	36	39
Roto-Technology	43,76	52,55
Russell, Holbrook & Henderson	40	50
Schunk Intec	20,59	21,44
Simon International	58	44
Starcut Sales	22,47	8,45
SU America	21	42
Sunnen Products Co.	46	44
Sytec/Benemac	71	54
Welduction Corp.	51	43
Windsor Gear & Drive	53	43
WMW Machinery	10	41
Yieh Chen	34	29

SIXSTAR

We Specialize to Produce Precision Gears

Gear Expo '95 Booth No. 722

(AGMA 14, DIN 4, JIS 0)


- * Machine tool gears.
 * Agricultural tractors.
- * Pump gears.
 * Auto & motorcyle gears.
 * Printing & textile
- machine gears.
- * Gear reducers.
- * We can make strictly accrding to customer's sample or blueprints.



YIEH CHEN CO., LTD.

No. 333, Lin Sheng Rd., Chang Hua city, Taiwan, ROC. Tel: 886-4-7627747, 7628550 Fax: 886-4-7620213 P.O.Box 538 Chang Hua, Taiwan, ROC. U.S.A. P.O. Box 3297 Michigan Tel: (810)4891288

CIRCLE A-34 on READER REPLY CARD

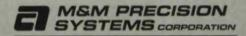


M& M Precision Systems now offers pitch diameter (tooth thickness/space width) Gaging Systems. Gear manufacturers can verify actual tooth or space thick-



ness at the pitch diameter. A unique constant pressure gaging head assures accuracy over the full range of the gaging system. Both Automatic and Manual

Models are available. The Automatic Model uses a digital readout which can be linked to SPC. For free brochure, circle reader service number. For fast action, call 513/859-8273 or FAX 513/859-4452.



"The Metrology and Motion People"

CIRCLE A-35 on READER REPLY CARD

Effect of Web & Flange Thickness on Nonmetallic Gear Performance

Abiy Tessema, Doug Walton & David Weale

Nomenclature

- face width (mm)
- force (N)
- rim thickness (mm)

dp pitch diameter (mm)

- K_B rim thickness factor
- T torque (Nm)

Introduction

Gears are manufactured with thin rims for several reasons. Steel gears are manufactured with thin rims and webs where low weight is important. Nonmetallic gears, manufactured by injection molding, are designed with thin rims as part of the general design rule to maintain uniform thickness to ensure even post-mold cooling. When a thinrimmed gear fails, the fracture is through the root of the gear, as shown in Fig. 1a, rather than the usual fillet failure shown in Fig. 1b.

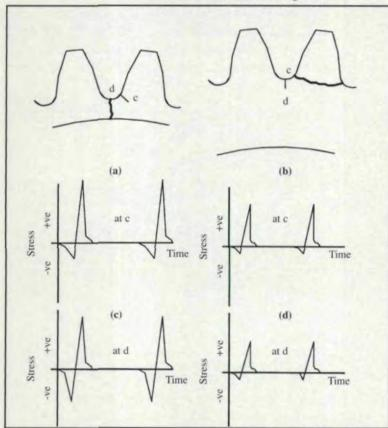


Fig. 1 — Failure due to bending stress for (a) thin-rimmed gears and (b) thickrimmed gears. Tooth bending stresses for (c) thin-rimmed gears and (d) thickrimmed gears.

The failure of thin-rimmed gears through root fracture was first explored by Drago (Ref. 1). He showed that for thin-rimmed gears, the bending stress varied from a larger compressive stress to an even larger maximum tensile stress (see Fig. 1c). For thick-rimmed gears, the bending stress varied between a small compressive and a large tensile stress (Fig. 1d). Comparing the root and fillet of thin-rimmed gears, it is possible to see that the higher compressive stress is found at the root of the gear; thus, the alternating stress at the root of the gear tooth is higher than at the fillet, making the root of the gear the critical section for fatigue failure. The compressive part of the stress for thin-rimmed gears is the result of compressive deflection caused by the preceding tooth pair. Drago compared his experimental result with finite element analysis, where good agreement was found. The finite element analysis involved calculating both the compressive and tensile stresses for different points from the fillet to the root to determine the maximum alternating stress and its position. Drago's later work on rim factors, which accounts for the difference in stress level between thin- and thick-rimmed gears, is now incorporated in AGMA 2001 (Ref. 2). Gulliot and Tordion (Ref. 3) have analyzed the bending stress of thin-rimmed gears with keyways using finite element methods. They plotted a nondimensional stress number, σ (defined in Eq. 1 as a function of maximum root stress, pitch diameter, normal force and face width), as a function of the ratio of the rim thickness to the pitch diameter, t/d_p .

$$\sigma = \frac{\sigma d_p b}{F} \tag{1}$$

However, this shows only maximum stresses as a function of rim thickness, not the alternating stresses. Because of this, its application is limited, since it does not address the main failure mode of thin-rimmed gears, which is fatigue.

These researchers used two-dimensional finite element methods. For nonmetallic gears molded with a web and flange, the problem is three-dimensional. Considering this, Davoli et al (Ref. 4) tried to determine the optimum web and flange thickness based on deflection analysis. Their conclusion suggested a minimum rim thickness of about 3 times the module. Their work, however, did not consider load sharing, the running of polymer gears against steel, nor the distribution of stresses or deflection across the gear face width, and experimental work in this field appears to be nonexistent.

The objective of this work was to make a detailed assessment of the effect of web and flange thicknesses on the performance of nonmetallic gears. The analyses considered the running of polymer gears against each other and against steel. The work was achieved by the use of three-dimensional finite element analysis. Experimental work was also done to supplement and compare with computer simulations.

Finite Element Model for Nonmetallic Gears

Nonmetallic gears made by injection molding cannot have a solid body, thick sections or large differences of thickness between contiguous parts because of differential cooling and shrinking after molding. Thick sections also result in longer cycle times when molding. The maximum practical wall thickness in plastic moldings is about 12 mm. For these reasons, nonmetallic gears typically have the features shown in Fig. 2. The important parts are the teeth, the rim or flange, the web, the hub and often a metal insert. The function of the metal insert is mainly to avoid failure at the hub under load. The rim is tapered by about 2 degrees to facilitate ejection after molding. On the other hand, cut nonmetallic gears have solid bodies.

For all practical purposes, in modeling nonmetallic gears, the effect of the metal insert can be neglected, as its influence on tooth bending stress and deflection is negligibly small. Because of symmetry, it is only necessary to model half the gear (see Fig. 3a). The driver and driven gears were modeled together, making contact at the pitch point (Fig. 3b). This is because, for nonmetallic gears, the pitch point is the contact position where a single tooth pair is most likely to carry the full load and probably results in the maximum root stress (Ref. 5). To minimize computing time while retaining a reasonable degree of accuracy, the models shown in Fig. 4 were compared.

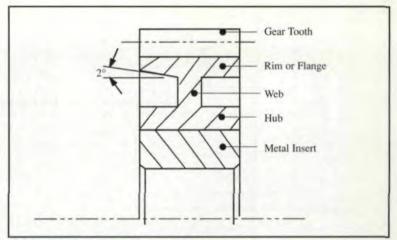


Fig. 2 — General features of nonmetallic gears.

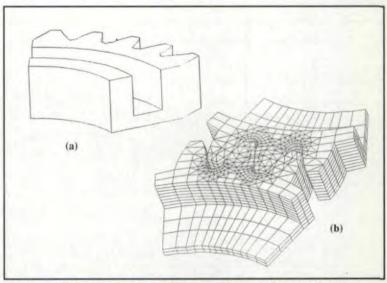


Fig. 3 — (a) Half model for nonmetallic gears; (b) model of gear tooth contact.

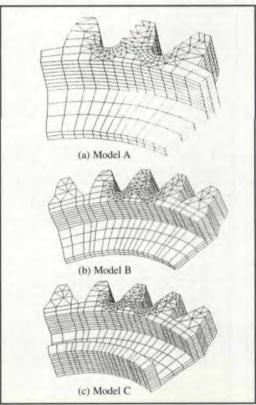


Fig. 4 — Various models of finite element mesh.

Dr. Abiy Tessema

is a research student at the School of Manufacturing and Mechanical Engineering, the University of Birmingham, Birmingham, U.K.

Dr. Doug Walton

is a professor of mechanical engineering at the the University of Birmingham, Birmingham, U.K.

Dr. David Weale

is a research fellow at the same university.

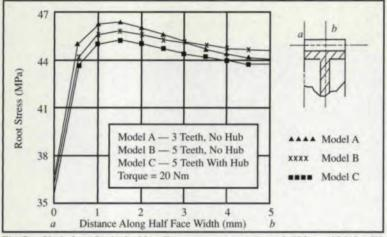


Fig. 5 - Variation of principal bending stress across the gear half face width for different finite element models.

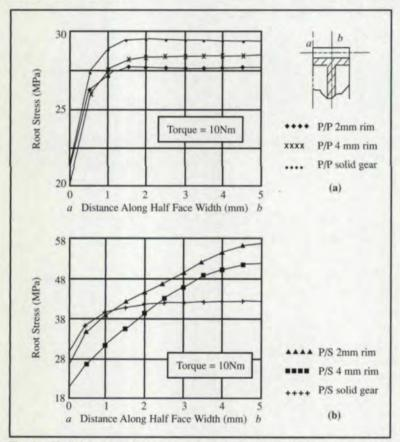


Fig. 6 - Variation of principal root bending stresses across the gear half face width for (a) polymer/polymer gear pairs and (b) polymer/steel gear pairs.

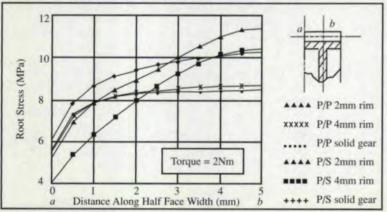


Fig. 7 - Variation of principal root bending stresses across the gear half face width

Linear brick and wedge elements were used for the gear mesh. The wedge elements were used only to smooth the transition from fine to coarse mesh. Model A was made up of 3 teeth with no hub. The web of the gear was assumed to end on top of the hub. Model B was the same as Model A, except that it was made up of 5 teeth. Model C consists of all the features of nonmetallic gears, except the metal insert, and was also made up of 5 teeth. All these models were loaded to the same torque. The stress distributions for all three models are shown in Fig. 5. As seen in this diagram, the difference in stress levels between the three models was small. For computing efficiency Model A was chosen and all analyses in this report were based on this model.

All the analyses in this work are for a module 2 mm gear with 30 teeth and a 20° pressure angle, with standard gear tooth proportions to BS 436:1970 (Ref. 6). A relatively low face width of 10 mm was used to reduce the computing time involved. Web and flange thicknesses were made variable.

Stress Distributions for Polymer/Polymer and Polymer/Steel Gear Pairs

The effect of web and flange thicknesses on the performance of polymer gears was investigated by plotting stress distributions across the gear face width (see Fig. 6), showing both polymer gears running against each other (P/P) and with steel (P/S). An elastic modulus of 207 and 3 GPa was taken for steel and polymers, respectively. A modulus of 3 GPa is representative of acetal and nylon. In each case, the thicknesses of the rim and the web were made equal, and only the values of the rim thickness are shown in the figures. The applied torque of 10 Nm represents a typical value when running polymer gears against steel for the dimensions of the gears described above.

Fig. 6a shows that the stress distribution across the face width is nearly the same for all values of web and flange thicknesses investigated. The slight increase in maximum stress with increasing web and flange thicknesses is caused by the load sharing effect; i.e, these sections result in larger tooth deformations, leading to increased load sharing. However, the increase in load sharing is caused by edge contact. The plot for polymer gears running against steel (Fig. 6b) shows a distinct difference between solid and webbed gears. Thin web and flange thicknesses result in an increased maximum stress and an uneven stress distribution across the face width. A solid-that is, rimless gear gives the minimum stress levels and the most uniform stress distribution.

In general, the main difference between the P/P and P/S gear pairs is that the latter increase stress and distribute it more widely across the face width for the same applied load because of the difference in flexibility between polymer and steel gears. Polymer gears deflect about 100 times more than steel gears under the same load. Making polymer gears with web and flange features also creates a difference in flexibility across the face width, where the middle part is less flexible than the outer part because of the stiffening effect of the web.

Influence of Applied Load on the Effect of Web and Flange Thicknesses

The effects of web and flange thicknesses are load dependent. Looking at Fig. 7 for P/P gear combinations, the maximum stress levels increase with decreasing rim thickness. For 4 mm web and flange thicknesses, the gear is sufficiently thick to give almost the same stress level as that of the solid, nonrimmed gear. This is in contrast to the results for a torque of 10 Nm shown in Fig. 6. For 2 Nm the load is not sufficiently high to produce any appreciable load sharing effect. This figure also shows that running polymer gears against steel produces an uneven stress distribution across the face width.

Influence of Face Width on the Effect of Web and Flange Thicknesses

Gears with narrow face widths can experience buckling and misalignment, while too large a face width may be subjected to non-uniform load distributions because of twisting. This effect is shown in Fig. 8. A torque of 1 Nm/mm face width was applied for 10 mm and 17 mm face width gears. In both cases, the web and flange thicknesses of the polymer gears were kept to 4 mm. Both of the models were meshed with a solid nonrimmed steel gear. The plot for the 17 mm face width polymer gear shows a high maximum root stress and a wider variation in stress distribution across the gear face width compared to the narrower gear. This figure indicates that there is a dependence between web and flange thicknesses and face width. Wide-faced polymer gears should have a thicker rim (or reinforcing axial webs) than narrow face width polymer gears for the same load per unit face width.

Effect of Web Thickness on Stress Distribution

An analysis was made by varying the thickness of the web for a fixed flange thickness and face width; the results are shown in Fig. 9. The stress distribution for the 2 mm flange and 4 mm web thicknesses is between the 2 and 4 mm web and flange thicknesses. The implication of this result

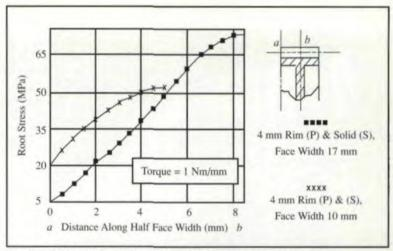


Fig. 8 - Effect of face width relative to rim thickness on bending stress.

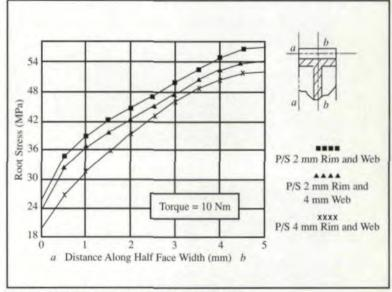


Fig. 9 - Effect of web thickness on bending stress. is that changes in web and flange thicknesses have much the same effect on stress distributions.

Modes of Rim Failures in Nonmetallic Gears

Fatigue tests were carried out on 2 and 4 mm web and flange nylon gears running against steel. The modes of rim failures observed are shown in Fig. 10. Fig. 10a shows a typical failure mode for solid gears. Fig. 10b shows the typical failure mode of thin-rimmed gears with a fatigue crack running from the tooth fillet through to the rim of the gear, as discussed in Section 1. Fig. 10c shows a similar rim failure as in Fig. 10b, but where the fracture has extended from the tooth root to an area of high stress between the flange and the web.

As previously mentioned, Drago explained the failure at the root of thin-rimmed gears rather than at the fillet. On the other hand, experiments have shown that cracks can initiate at the fillet and propagate through the rim of the gear (Fig. 10b). To find an explanation for the failure of thinrimmed gears in this way, analysis of the stress distribution pattern for thin- and thick-rimmed

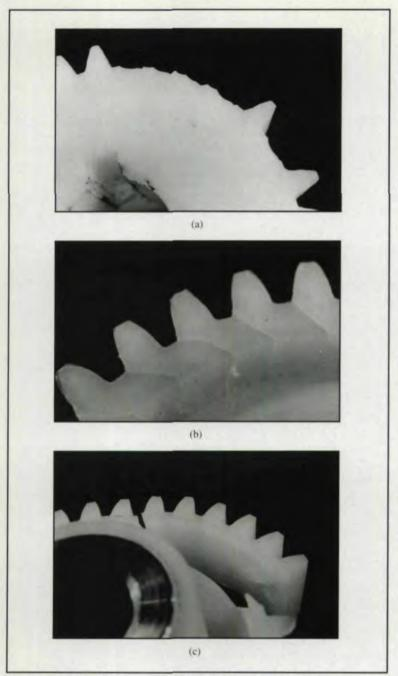


Fig. 10 — Modes of rim failure for nonmetallic gears for (a) a solid gear and (b-c) thin-rimmed gears.

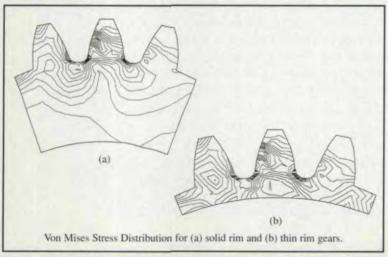


Fig. 11 - Stress distribution for (a) thick-rimmed gears and (b) thin-rimmed gears.

gears was made using the finite element method. The results are shown in Figs. 11a and b, where for solid gears, the stress intensity in the body of the gear is considerably less than at the tooth fillet, and hence fatigue cracks might not progress to the bulk of the gear. However, for thin-rimmed gears, since the stress intensity in the rim of the gear is much the same as that at the tooth fillet, there is a greater possibility for the crack to propagate across the rim (Fig. 11b).

Remedies for the Effect of Web & Flange Thicknesses

It has been shown that nonmetallic gears with thin webs and flanges result in a difference of flexibility across the gear face width. The middle part is less flexible than the outer face because of the stiffening effect of the web. The effect of this on the stress distribution across the gear face width for polymer/polymer gear combinations was found to be minimal. Web and flange thicknesses 2 to 3 times the module were found to perform the same as solid, nonrimmed, polymer/polymer gear pairs. This was confirmed by experimental tests carried out on acetal/acetal gear pairs by varying web and flange thicknesses (Ref. 7).

For polymer/steel gear pairs, thin web and flange thicknesses on the polymer gear have been shown to result in increased stress levels and a nonuniform stress distribution across the gear face width. From these results, we concluded that polymer gears intended to run against other polymer gears should be designed differently than when they are intended to be run against metal. The use of solid, nonrimmed polymer gears against steel is one solution. This solution, however, is only applicable for cut polymer gears. For molded nonmetallic gears, axially reinforcing webs can be used as an alternative. Running a flexible metallic gear against the polymer gear could be possible if materials of lower elastic modulus, such as aluminum and copper, were used. However, the use of these materials against polymers is not recommended according to BS 6168(8) because of wear-related problems. For wide-faced gears, it has been shown that metallic gears with very thin web and flange thicknesses might be flexible enough to get a near uniform stress distribution across the polymer gear face. Because of the limited number of experimental tests, the limit as to how much the steel gear can be thinned has not been investigated (Ref. 9). In general, running nonmetallic gears against thin-webbed and flanged steel gears has been shown to be advantageous. However, this potential improvement in the performance of polymer/steel gear combinations needs further investigation, as does the use

of counter-crowned or double, low-helical-angle polymer gears (Ref. 10).

The effect of web and flange thicknesses on the stress distribution in polymer gears is dependent on load, face width, module and Young's modulus. For this reason, finding a simple analytical formula for the optimum web and flange thicknesses may not be possible. The optimization of a given design by using the finite element method would still appear to be the best option, although for many applications this level of analysis may not be justified. The general results of this research in recommending rim thickness are, however, useful for general applications.

Rim Factor

To account for the effect of rim thickness in calculating bending stresses for steel gears, Drago proposed a rim thickness factor which was included in AGMA 2001 (Ref. 2). The rim thickness factor proposed by Drago is based on measured stress levels at the root of a gear tooth under static conditions. This implies that the rim factor is somewhat similar to a stress concentration factor and accounts only for the geometry of the gear. More conveniently, a rim thickness factor, analogous to the strength reduction factor, which takes into account geometry, material and operating conditions, can be determined from fatigue tests using the following equation (see Fig. 12).

$$K_B(l,r_t) = \frac{T_s}{T_r}$$

Where K_B is the rim factor as a function of life, 1, and rim thickness, r_t . T_s is the torque for the solid, nonrimmed gear, and T_r the torque for the rimmed gear; both for a life of I cycles.

In the equation above, T_s and T_r can be replaced by corresponding bending stresses calculated using the Lewis equation. Clearly a large number of tests would need to be carried out on a range of gear rim and web thicknesses and polymer materials in order to determine K_B values for inclusion in practical designs.

Conclusions

This study shows that making nonmetallic gears with thin webs and flanges results in a difference of flexibility across the face width and, consequently, an uneven stress distribution. This effect was most pronounced when running polymer gears against steel. From this we see that the design of polymer gears to run against steels should be different from their design when they are intended to run against other polymer gears. The influence of lead and face width relative to web and flange thicknesses has been investigated

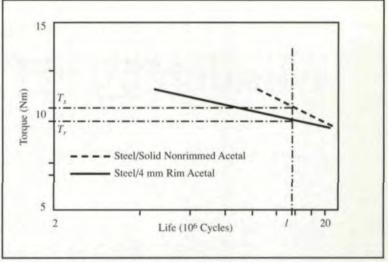


Fig. 12 - Torque versus life for rimmed and solid gears. where the effect of web thickness was found to be the same as flange thickness. O

References:

1. Drago, R. J. "Recent Advances in the Evaluation of Stresses in Lightweight, High-Speed, Heavily Loaded Gearing." International Conference on Reliability, Stress Analysis and Failure Prevention, San Francisco, CA, 1980, pp. 225-235.

 ANSI/AGMA 2001-B88, 1988. Fundamental Rating Factors and Calculation Methods for Invo-

lute Spur and Helical Gear Teeth.

- 3. Gulliot, M. & G. V. Tordion. "Stress Analysis of Thin-Rim Spur Gears by Finite Element Method." Proceedings of the 1989 International Power Transmission and Gearing Conference, Vol. 1, 1989, pp.
- 4. Davoli, P. et al. "Deformations in Thin-Rimmed Gears." Europower Transmission, 3, 1990, pp. 64-68.
- 5. Walton, D. et al. "Load Sharing in Metallic and Nonmetallic Gears." J. Eng. Sci., Proc. I Mech E, Part C, 1994, pp. 81-87.
- 6. BS 436: Part 2: 1970. British Standard Specification for Spur and Helical Gears.
- 7. Tessema, A. A. & D. Walton, "Effect of Web and Flange Thicknesses on the Bending Stresses of Nonmetallic Gears." KOLA ZEBATE KZ '93 Wytwarzanie, Pomiary, eksploatacja, Poznan, 1993, pp. 214-220.
- 8. BS 6168: 1987 British Standard Specification for Nonmetallic Gears.
- 9. Tessema, A. A. "Effects of Flexibility in Nonmetallic Gears." PhD. thesis, The University of Birmingham, 1993.
- 10. Tsukamoto, N. & K. Terashima. "Development of Plastic Gears for Power Transmission." Bulletin of the JSME, 29/247, 1986, pp. 246-255.

Acknowledgement: The authors would like to thank the ORS (Overseas Research Students) awards scheme, the School of Manufacturing & Mechanical Engineering, the University of Birmingham and the Higher Education Main Department of Ethiopia for their financial support, which enabled this project to be carried out.

Tell Us What You Think...If you found this article of interest and/or useful, please circle Reader Service Number A-103.

Determining Spline Misalignment Capabilities

Richard T. Friedman

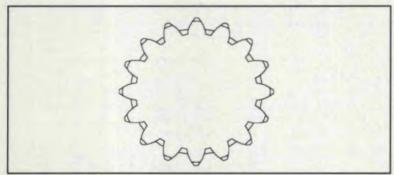


Fig. 1 - Inner and outer tooth profiles.

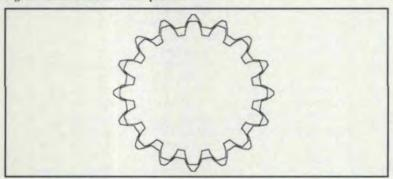


Fig. 2 — Tooth profiles where effective tooth thickness measured at the pitch diameter has been reduced by .015"

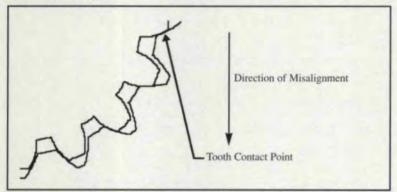


Fig. 3 — The spline center has moved .0065", and contact occurs on the tooth perpendicular to the direction of misalignment.

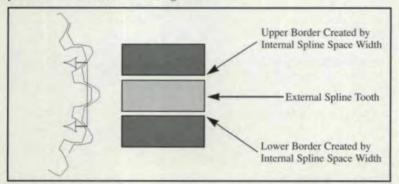


Fig. 4 - Cross section of one tooth on the external spline and one space width on the internal spline.

Introduction

Introducing backlash into spline couplings has been common practice in order to provide for component eccentric and angular misalignment. The method presented here is believed to be exact for splines with even numbers of teeth and approximate for those with odd numbers of teeth. This method is based on the reduction of the maximum effective tooth thickness to achieve the necessary clearance. Other methods, such as tooth crowning, are also effective.

Tooth Thickness and Its Relationship to Misalignment Capability

It is important to understand what feature of the spline provides the misalignment capability. The approach presented here focuses on the spline tooth and space width that is perpendicular to the direction of misalignment. As shown in the following set of figures, this set of teeth is the geometry that controls the misalignment.

Fig. 1 shows the inner and outer tooth profiles of a 16-tooth, 24/48-pitch, 30° pressure angle, fillet root, side-fit spline at maximum material conditions. In this state, no allowance for misalignment exists. The effective tooth thickness of the external spline (inner profile) can be reduced during manufacturing to provide clearance (see Fig. 2).

In Fig. 2, the external spline has been reduced. In shaping or hobbing, this is accomplished by increasing the feed of a standard cutter. In this illustration, the effective tooth thickness measured at the pitch diameter has been reduced by .015".

The resulting clearance allows the spline centerlines to be offset to provide for component misalignment. This appears in Fig. 3, where an enlarged section has been shown for clarity. Note that the amount the spline center moved is .0065" [(Tooth Thickness Reduction/2) • cos30°]. When the spline tooth in Fig. 3 is rotated 30° about the shaft centerline, the normal to the involute profile at the pitch diameter is in the misalignment direction. At that point, the profile of the internal and external splines are colinear. This is the limiting geometry, and it is compensated for by the above trigonometric relationship to the horizontal tooth position.

To calculate the allowable misalignment (angular and eccentric), it is necessary to consider

$$t1 = \frac{-(s-2 \cdot \cos\beta \cdot HK \cdot \sin\theta + 2 \cdot \cos\beta \cdot \tan\lambda \cdot HK \cdot \cos\theta - 2 \cdot \cos\beta \cdot GZ \cdot \tan\lambda - 2 \cdot \cos\beta \cdot GH)}{(-\cos\beta \cdot \cos\theta - \cos\beta \cdot \tan\lambda \cdot \sin\theta)}$$

$$t2 = \frac{-(s+2 \cdot \cos\beta \cdot GZ \cdot \tan\lambda + 2 \cdot \cos\beta \cdot GH + 2 \cdot \cos\beta \cdot HK \cdot \sin\theta - 2 \cdot \cos\beta \cdot \sin\theta \cdot Ls - 2 \cdot \cos\beta \cdot \tan\lambda \cdot HK \cdot \cos\theta + 2 \cdot \cos\beta \cdot \tan\lambda \cdot \cos\theta \cdot Ls)}{(-\cos\beta \cdot \cos\theta - \cos\beta \cdot \tan\lambda \cdot \sin\theta)}$$

Fig. 5 - Equations to find the tooth thickness required by tip 1 and tip 2 criteria.

one tooth on the external spline and one space width on the internal spline. The set is perpendicular to the direction of misalignment. Viewing a cross section of this from the side in Fig. 4, one can see the tooth of the external spline as well as the borders of the internal spline space width. The values for the space width and tooth thickness at the pitch diameter are used in the calculations.

Coupling

In the example shown in Fig. 6, we shall consider the external spline on the end of a pump shaft and the internal spline on the end of a motor shaft. The pump pivots around point H, while the motor pivots around point Z. Point Z is offset vertically by distance HG and horizontally by distance GZ. Distance HK describes the spline length beyond pivot point H, and Ls is the spline length. The length of the motor's spline teeth must be sufficient to ensure engagement with the pump's spline. The pump angular misalignment is angle θ , and the motor's angular misalignment is angle B. The intercepts b1, b2 and b3 for contact at Tip 1 and Tip 2 are calculated, but distances b1-b2 and b2-b3 are probably not equal to one another. The formulas using t1 as the required tooth thickness to meet the geometric constraints that evolve from tip 1 contact with a space width are as follows:

$$\gamma = 180 - \beta$$

$$\operatorname{tip} 1X = HK \cdot \cos\theta - \frac{t1}{2} \cdot \sin\theta$$

$$\operatorname{tip} 1Y = HK \cdot \sin\theta + \frac{t1}{2} \cdot \cos\theta$$

$$bI = \operatorname{tip} 1Y - \tan\lambda \cdot \operatorname{tip} 1X$$

$$b2 = -GZ \cdot \tan\lambda - GH$$

$$s = 2 \cdot (b2 - b1) \cdot \cos\beta$$

The additional formulas using t2 as the required tooth thickness to meet the geometric constraints that evolve from tip 2 contact with a space width s are

$$\gamma = 180 - \beta$$

$$\operatorname{tip} 2X = (HK - Ls) \cdot \cos\theta + \frac{t2}{2} \cdot \sin\theta$$

$$\operatorname{tip} 2Y = (HK - Ls) \cdot \sin\theta - \frac{t2}{2} \cdot \cos\theta$$

$$b2 = -GZ \cdot \tan\lambda - GH$$

$$b3 = \operatorname{tip} 2Y - \tan\lambda \cdot \operatorname{tip} 2X$$

$$s = 2 \cdot (b2 - b3) \cdot \cos\beta$$

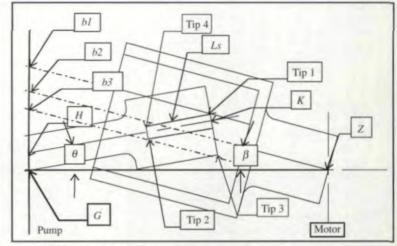


Fig. 6 - Diagram for a direct coupling.

These equations can be rearranged to find the tooth thickness required by the tip 1 and tip 2 criteria. The smaller value for tooth thickness must be chosen (see Fig. 5).

By making the appropriate substitutions, the following expressions are derived for the tooth thickness at tip 1 and tip 2.

$$a = 2 \cdot \cos\beta \cdot GH$$

$$b = 2 \cdot \cos\beta \cdot HK \cdot \sin\theta$$

$$c = 2 \cdot \cos\beta \cdot \tan\lambda \cdot HK \cdot \cos\theta$$

$$d = 2 \cdot \cos\beta \cdot GZ \cdot \tan\lambda$$

$$e = -\cos\beta \cdot \cos\theta - \cos\beta \cdot \tan\lambda \cdot \sin\theta$$

$$f = 2 \cdot \cos\beta \cdot \sin\theta \cdot Ls$$

$$g = 2 \cdot \cos\beta \cdot -\tan\lambda \cdot \cos\theta \cdot Ls$$

$$t1 = \frac{-(s - b + c - d - a)}{e}$$

$$t2 = \frac{-(s + d + a + b - f - c + g)}{e}$$

The fixed angular displacement of the geometry forces consideration of both t1 and t2 as independent solutions. The spline tooth thickness that will fit within space width s is the smaller of these two values. A second set of equations must be derived in the same manner for contact at tip 3 and tip 4. All permutations of $\pm \beta$ and $\pm \theta$ must be tried to evaluate the smallest tooth thickness.

The final result should be multiplied by the cosine of the pressure angle as shown in Fig. 3 to obtain the required tooth thickness. O

Tell Us What You Think...If you found this article of interest and/or useful, please circle Reader Service Number A-104.

Richard T. Friedman

is a principal engineer with Nichols Aircraft Division of Parker Hannifin Corporation, Waltham, MA.

Next Time Your Suppliers Come Calling, Tell 'Em Where To Go— GEAR EXPO '95

American Gear Manufacturers Association 1500 King Street, Suite 201 Alexandria, Virginia 22314-2730 Phone: (703) 684-0211 Fax: (703) 684-0242

Let's face it: to keep up with the latest technology, you have to meet with suppliers. But that can eat into your time—time you can't spare. That's why GEAR EXPO '95 is the place to be come November. There, under one roof, you'll find the top suppliers to the gear industry.

In fact, GEAR EXPO '95 is the only exhibition devoted exclusively to the gear industry. At GEAR EXPO '95, you choose which suppliers you want to see...when you want to see them...and how much time you'll spend with each. You also get to see live demonstrations of the equipment you've been thinking of buying.

So, do yourself and your suppliers a favor...and tell 'em where to go:



THE WORLD OF GEARING

November 12-15, 1995—Indianapolis, Indiana

Tell 'em that's where all the smart suppliers—and buyers—will be!

CIRCLE A-29 on READER REPLY CARD



GEAR

SALES & SERVICE

Many Models and Sizes to choose from:

- **Gear Shapers**
- Gear Hobbers
- **Gear Shavers**
- ✓ Gear Honers
- ✓ Gear Grinders
- ✓ Hob Sharpeners
- ✓ Inspection Equipment

Fine Pitch Production Gear Hobber 8" Diameter, 8" Face


IMMEDIATE DELIVERY!

Come See us at

GEAR EXPO Booth #530

over 35 years experience in gears and gear equipment

...always ahead of the pack!



NCORPORATED Telephone: (213) 933-0311
Fax: (213) 933-7487
ROUP P.O. Box 36276, Los Angeles, CA 90036

SPECK GEAR SERVICES, INC.

Phone: (708) 213-8340 • Fax: (708) 213-8341 P.O. Box 88177, Carol Stream, IL 60188-0177

The Industry Now—Who, What & When

New Faces . . . Daniel B. Hill has been appointed to the position of district manager of Falk Corporation's Boston, MA, district sales office. . . .



Kevin Duffy

MikroPrecision Instruments has announced that Kevin Duffy has joined the company as its metrology product manager. David J. Burns has been named executive vice president of the Gleason Corporation, with responsibility for all marketing and manufacturing operations. Charlie Fischer has been named as assistant manager of AGMA's Technical Division. . . Cathy Johnson is AGMA's new manager of finance, replacing John R. (Bob) Schultheis, who has retired.

Corporate Doin's . . . Gleason Corporation was one of 16 members of AMT-The Association For Manufacturing Technology that participated in a series of technical presentations to overflow audiences of engineers and managers from China's automotive, auto parts and motorcycle industries. The sessions, held last June in Changchun, Shanghai and Chongqing, drew 1,328 people, more than twice as many as were expected, and many more had to be turned away for lack of space . . . United States Filter Corporation has acquired Interlake Water Systems, a company with 160 employees and 1994 revenues exceeding \$21 million. Interlake provides a broad range of water treatment products and services. U. S. Filter is the world's largest manufacturer of water and wastewater treatment systems, specializing in water management and resource recovery services for industrial commercial and municipal customers . . . ICEM Technologies, Inc., a division of Control Data Systems, Inc. has announced that it is developing CAD software on the Windows/DOS platform for the first time. The company, best

known for its high performance 3-D, UNIX-based CAD/CAM products, plans to introduce the first in a series of PC CAD programs by the end of the year.

In Memoriam . . . The gear industry has lost three important members-Eugene Shipley, William Shippert and Bill Daniels. Shipley, manager of mechanical transmissions for Mechanical Technology, Inc., was a well-known consultant to the industry on gear performance and failure analysis and an active member of AGMA. Shippert was service manager at Precise Inspection and served on the Inspection Handbook and Calibration Committees of AGMA. Daniels worked at AGMA for many years facilitating standards development and the technical seminars.

Tell Us What You Think...If you found this article of interest and/or useful, please circle Reader Service Number A-105.

REDIN CORPORATION THE LEADER IN GEAR DEBURRING

You Asked For It . . .

- · An end to hob cutting oil and grinding dust mess,
- · Gear deburring, washing & drying in a self-contained, portable unit.
- One machine to deburr pinion shafts and spur, helical or spiral gears up to 18" diameter.

You Got It ...

REDIN MODEL 18 WASHING & DEBURRING MACHINE.



See us at the AGMA 1995 Gear Expo Show, Booth #817

When you visit us at Gear Expo, tell us what you want next. We're probably already building the prototype.



Is your budget holding you back? We now have a supply of rebuilt Redin machines in stock.

REDIN CORPORA

1817 18th Ave. • Rockford, IL 61104 815-398-1010 • FAX 815-398-1055

CIRCLE A-36 on READER REPLY CARD

WORLD CLASS MANUFACTURER



Let us help you meet tomorrow's challenges today:

- Leading OE manufacturer of precision helical and spur gears.
- The team with experience and modern, flexible equipment.
- Committed to quality, cost, delivery, and customer service.



GLOBAL GEAR

2500 Curtiss • P.O. Box 1406 Downers Grove, IL 60515

1-800-825-GEAR

CIRCLE A-37 on READER REPLY CARD

INSPECTION & BURNISHING SYSTEMS

ITW pioneered the gear inspection business over sixty years ago. Let our experience work for you.

We offer complete design, manufacturing, sales and service to the gear inspection industry.

Products:

manual gear rolling inspection devices gear analyzers computerized gear rollers semi-automatic gear inspection machines high speed fully automatic:

- · gear inspection with automated part handling
- · gear burnishing equipment

Services:

installation/training/service service contracts design services engineered quality management

17 W Heartland

ALEXANDRIA, MN PHONE 612-762-5223 FAX 612-762-5260

CIRCLE A-38 on READER REPLY CARD

Hot Dates...

OCTOBER 31-NOVEMBER 2

American Pfauter/Pfauter-Maag Gear Clinic, Loves Park, IL. A three-day clinic on modern methods, applications and hardware in spur and helical gear manufacturing and measurement. Contact Clinic Coordinator at 815-232-3000 x 328 or by fax at 815-232-3075.

NOVEMBER 12-15

AGMA Gear Expo '95. Indiana Convention Center, Indianapolis, IN. The one trade show devoted exclusively to the gear and gear-related products and services industry. For more information, contact AGMA at 703-684-0211 or fax 703-684-0242.

NOVEMBER 13–15

SME Educational Events. Gear Metrology; QS-9000 Implementation. Indiana Convention Center. Concurrent with AGMA Gear Expo '95. Call SME at 1-800-733-4763 to register or get more information.

NOVEMBER 13-15

University of Cincinnati, Seminar on Applied Industrial Heat Treating Processes & Control. Toledo Hilton Hotel, Toledo, OH. Covers induction hardening, gas carburizing, quenching, part distortion and residual stress analysis. Contact Dr. A. H. Soni at 513-556-2709/2710 or fax 513-556-3390.

NOVEMBER 16-17

IMechE 2nd International Conference on Gearbox Noise, Vibration and Diagnostics, IMechE Headquarters, London, England. For more information, contact IMechE Conference Services, Dept. C492, One Birdcage Walk, London, SW1H 9JJ. Phone: 071-973-1249/1317; Fax: 071-222-9881.


DECEMBER 6-8

ASM Conference on Carburizing & Nitriding with Atmospheres. Cleveland Marriott Society Center, Cleveland, OH. Covers advances in traditional carburizing processes, new approaches to carburizing and nitriding. Tabletop exhibits. For more information, call 1-800-ASM-4HTS.

To announce an important technical meeting, exposition or seminar, please send notification to Gear Technology Tech Calendar, P. O. Box 1426, Elk Grove Village, Illinois 60009. Your notice should arrive in our offices six weeks prior to the date of the issue in which you wish it to appear. Items are used on a space-available basis.



NILES offers you what others can't... CHOICES



GEAR GENERATING GRINDING

IDEAL MACHINE for job shops with constantly changing manufacturing task

- Easiest setting up and operation
- Highest flexibility
- Huge working range


Fully CNC controlled Dresser with continuous path control for grinding any type of profile modification, including radius in root fillet. Automatic aligning of workpiece to grinding wheel with touch grinding to find the highest spot for stock dividing. Single flank-, double flank-, gap-, and deep feed grinding method. Gear measuring on machine.

GEAR PROFILE GRINDING

STATE OF THE ART-suitable for single piece as well as high volume production

- Highest productivity
- Low tooling costs
- · Easiest set up and operation

Accepts any type of grinding wheel - corundum, ceramic, vitrified bonded CBN, electroplated CBN. Fully CNC controlled Dresser on machine with continuous path control for grinding any type of profile modification, including radius in root fillet. Automatic aligning of work piece to grinding wheel with touch grinding to find highest spot for stock dividing. Gear measuring on machine. Grinding head for internal gears. Grinding of non-involute profiles.



For detailed information, please contact the NILES America Division of:






WMW MACHINERY COMPANY, INC.

44W High Street West Nyack, NY 10994 Telephone: 914-358-3330 Fax: 914-358-2378



PRESENTS THE ALL NEW RI-370 FORM GEAR GRINDER

- External and internal
- · Gears and worms
- Up to 14 inch O.D.
- 3 feet between centers
- No helix angle limitation
- Auto dressing
- Uses any type of wheel
- Checks lead, involute
 and index on machine



ESPECIALLY INDICATED FOR JOB SHOP ENVIRONMENTS REQUIRING
HIGH FLEXIBILITY AND FAST CHANGEOVER



THE NEW SOLUTION

For detailed information please contact:


SU America, Inc. 8775 Capital Avenue Oak Park, Michigan 48237 810-548-7177 phone 810-548-4443 fax

CIRCLE A-21 on READER SERVICE CARD



Come see us at booth #214

ADVERTISING SECTION LITERATURE MART



Broaching Technology

Detroit Broach Company offers a brochure explaining efforts to provide the latest broaching technology at the most competitive prices. Certified by the leading names in manufacturing, Detroit Broach has a commitment to quality products and service; designing, manufacturing, resharpening, remanufacturing, troubleshooting or consulting. Please send for FREE brochure or call (800) 383-6978.

CIRCLE READER SERVICE #50



High-Speed Spindles

Spindle stiffness, accuracy and tooling are critical in machining. Have the spindle designed for your application. Design analysis to ensure maximum life and precision. Patented designs support our name: "Rigidity at speed." Our 60 years of spindle manufacturing give you world class

Colonial Tool Group Inc.

Detroit, MI (313) 965-8680

(519) 253-5911


CIRCLE READER SERVICE #54



Welduction Corporation

Introduces its latest standard induction heat treat machine for high volume-up to 400 parts per hour, single shot applications which call for case hardening. The machine is available with an optional temper station and comes standard with computer diagnostics to maximize uptime and reliability. The new machine has been named POWER-MATE and is customized to meet individuals end user application requirements.

CIRCLE READER SERVICE #51



Broaches/Spline Racks

CNC Manufacturing and innovative designs ensure the highest quality broach tools and spline rolling racks consistently and on time! We customize all our tools to your application. Complete in-house heat treatment allows ultimate control. Turnkey machine setups/ broaches/spline rolling racks and precision machine spindles. NEW in 1996 HELI-CAL BROACHES & SHELLS. Booth #442.

CIRCLE READER SERVICE #55



PM Gears


Carbon City Products specializes in the fabrication of gears: helical, bevel (both straight and spiral), rack, face, internal and external spur gears, including compound gears in powder metallurgy. Powder metallurgy offers a unique combination of benefits for gear manufacturing that presents a cost-effective alternative to traditional metal forming techniques. Call (814) 834-2886.

CIRCLE READER SERVICE #52



Recoating

Replacing the PVD coating on the cutting face of the tool each time it is sharpened allows tools to run at their optimum performance levels. Recoating can cut tooling & production costs 20-40%. Multi-Arc provides recoating, grinding and surface finishing services on all types of tooling. ION BOND® coatings available include: Titanium Nitride (TiN), Titanium Carbonitride (TiCN) and Titanium Aluminum Nitride (TiAIN). CIRCLE READER SERVICE #56



Windsor Gear & Drive Inc.

When it comes to servicing all your gear needs, Windsor Gear & Drive can cut it! In fact, we can design, improve, manufacture, process, assemble, test or inspect your parts. Utilizing some of the most modern inspection and manufacturing equipment available, Windsor Gear & Drive will exceed your expectations, whatever your gear, drive or machining needs! From plastics to the most exotic alloys, Windsor Gear & Drive Inc. can cut it!

CIRCLE READER SERVICE #53



Choosing the Best Lube

Nye Lubricants' Product and Service Overview outlines the characteristics of synthetic lubricant families and matches common applications with proven lubricant alternatives. More, it puts you in touch with Nye's lubricant engineers, who can recommend or design the best lubricant for your gear box or power transmission. Nye, Specialty Lubricants since 1844.

(508) 996-6721 Fax: (508) 997-5285

CIRCLE READER SERVICE #57

NEW TECHNOLOGY

The Sunnen KROSSGRINDING® System



Automated Honing For Fast, Accurate **Bore Sizing In Gears.**

Precision. Less than one micron variation on the diameter. Assures superior roundness and straightness. Produces oil bearing crosshatch surface finish.

Flexibility. Practical for lots of 100 to 100,000. Up to 500 strokes per minute. Spindle speeds to 5,000 RPM.

Quick Programming. CNC features touch screen programming. Setup time is much faster than with I.D. Grinders.

Diamond Tooling. Long lasting. Reduces

costs. Diameters: 5.46 mm to 31.76 mm (0.215" to 1.250").

Put more profit in your gears now. Ask for brochure. Call toll-free 1-800-325-3670.






Sunnen Products Co. 7910 Manchester, St. Louis, MO 63143, U.S.A.

CIRCLE A-46 on READER REPLY CARD

ADVERTISING SECTION LITERATURE MART



Machined Parts

Herzog GmbH & Co. is a manufacturer of high quality machined parts, such as exzenters, gears, armatures, spindles, connecting pins, elbows and complete assemblies. All parts are made according to customer-specific requirements. Herzog is the solution for your applications! For further information, please contact Simon at (502) 737-3983 or fax at (502) 769-1875.


CIRCLE READER SERVICE #58



Friction & Inertia Welding

MTI produces Inertia and Friction Welding Machinery from .5 to 2200 ton weld force. Serves aeronautical, automotive, and military industries. This 48-page brochure covers welding processes, applications, machinery, and monitoring devices. MTI also has an in-house service department, job shop, and engineering/design services. Phone: 219 233 9490

Fax: 219 233 9489 Address: P O Box 3059 South Bend, IN 46619 0059 CIRCLE READER SERVICE #60



ULTRA Precision Tooling

.00012" (3µm) or less is the total indicated runout for the Hydraulic Chucks and Arbors shown in this new Schunk Intec catalog. Schunk arbors are commonly used in gear manufacturing and testing applications, and Schunk chucks are used in a wide array of applications, from boring to milling, where accuracy and tool life must be optimized. For more information or to receive a free catalog. call 1-800-772-4865.

CIRCLE READER SERVICE #59



Cost Estimates...

in 60 seconds or less! Costimator's newest module customizes to your manufacturing environment to offer accurate machining and manufacturing cost estimates in less than a minute. Save time, cut losses and increase productivity. The bottom line: You'll boost your profitability with Costimator! Manufacturers Technologies, Inc., 59 Interstate Dr., W. Springfield, MA 01089. (800) 644-4318, FAX (413) 739-9250; E-mail mti@map.com. CIRCLE READER SERVICE #61

DRY HOBBING?

LET US PUT TEETH IN YOUR PROGRAM.

THE DRY HOBBING EQUATION HAS TWO PARTS...

The total redesign of dry cutting machine tools, with their higher cutting speeds and thermal stability, has allowed use of the dry hobbing process. The introduction of better carbide materials and cutting tool technology has been of equal importance.

REQUIREMENTS FOR QUALITY CARBIDE HOBS

Since most of the heat generated in the dry hobbing process is carried away with the chips, it is essential that the carbide hobs used produce manageable chips with a minimum expenditure of energy. Superior tool material, experienced tool design and precise manufacturing are necessary for producing the thin coated solid carbide hobs required for dry hobbing.

STAR'S SOLID CARBIDE HOBS ARE STATE-OF-THE-ART

We operate our own carbide plant and exercise painstaking quality control. Our tool design department specifies the proper tool geometry and carbide grade required for various

applications. The manufacturing plant is dedicated to hob manufacturing with no distractions from its main purpose.

We invite you to contact us today for further information regarding our Solid Carbide Hob capabilities.



AGMA Show Booth #200

Since 1927

STARCUT SALES, INC.

23461 Industrial Park Drive Farmington Hills, MI 48335-2855 810/474-8200 FAX 810/474-9518

CIRCLE A-47 on READER SERVICE CARD

or Near-Net Forging Quality, No One Comes Near Ours.

SEE US AT GEAR EXPO BOOTH #623

When it comes to setting high standards for near-net forgings, Presrite stands alone. That's why customers around the world—in all types of industries—have come to rely on us for the highest-quality forgings available.

Gears that were hobbed just a few years ago are now being economically forged to near-net-shape specs at our dedicated manufacturing facility. With our state-of-the-art gear lab, high-capacity presses and quality control program, we meet the tightest tolerances possible. And we back up our superior products with value-added secondary services.

You don't have to look far for the world's best near-net forged gears. We're as near as your phone or fax machine. Call us today for more information or



Presrite Corporation3665 East 78th Street, Cleveland, OH 44105
(216) 441-5990 ◆ Fax: (216) 441-2644

CIRCLE A-24 on READER SERVICE CARD

The Red Ring SPIRALGLIDE **Broach Bar Increased Our Broach Tool Life By 400%**

"While recently helping us integrate a broach machine into our existing operation, National Broach informed us that the SPIRALGLIDE broach significantly extends tool life. Our conventional broach bar ran about 1200 pulls per sharpening... Now, with the SPIRALGLIDE broach tool, we can do 5000 pulls before having the bar reground. That's a tool life improvement of over 400%!

> Unlike our old tool, SPIRALGLIDE maintains a smooth, continuous

> > contact with the workpiece. As a result, it virtually eliminates

the vibration and noise that our broach operation produces. SPIRALGLIDE is far quieter than our previous broach bar, and is so nearly vibration-free that we didn't need isolation pads on all of our nearby equipment.

And, because SPIRALGLIDE cut the heat produced during broaching, our parts run cooler and have a superior finish."



Bruce Jones Senior Manufacturing Engineer, Borg Warner, Muncie, Indiana



The SPIRALGLIDE broach offers a wide range of advantages over conventional broach tools including...

- ☐ Improved Tool Life
- More Pieces Per Sharpening
- Smooth Continuous Workpiece Contact
- Shorter Lengths of Cut
- Quieter Operation
- Virtually Eliminates Vibration
- Reduced Breakout and Exiting Burrs

For quality, reliability, and manufacturer support, nothing beats the innovative RED RING SPIRALGLIDE broach tool from National Broach.

National Broach & Machine Co.


Your Answer For Gear Manufacturing




17500 Twenty-Three Mile Road · Macomb, Michigan 48044 Phone: 810-263-0100 · Fax: 810-263-4571









WORLD'S LARGEST SUPPLIER OF INDUCTION HEATING EQUIPMENT

RECOGNIZED WORLDWIDE,
INDUCTOHEAT BLENDS COMPUTER CONTROL CAPABILITIES
AND ENGINEERING KNOW-HOW
TO INSURE YOU RECEIVE A
STATE-OF-THE-ART HEATING
SOLUTION.

THROUGH THEIR INTERNATIONAL ENGINEERING NETWORK AND IN-HOUSE TEST LABORATORIES, INDUCTOHEAT PROVIDES THE MOST ADVANCED INDUCTION TECHNOLOGY TO THEIR CUSTOMERS.

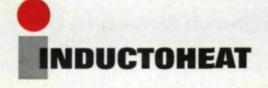
- > ANNEALING
- > CASE HARDENING
- > CONTOUR HARDENING
- > THROUGH HARDENING
- > TEMPERING
- > STRESS RELIEVING
- > PAINT DRYING
- > BRAZING
- > BONDING
- > SHRINK FITTING
- > WIRE HEATING
- > STRIP HEATING
- > BAR HEATING
- > BILLET HEATING

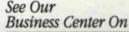
BEFORE YOU ORDER YOUR INDUCTION HEATING SYSTEM, TALK TO INDUCTOHEAT, THE WORLD LEADER IN INDUCTION HEATING TECHNOLOGY.

1-800-624-6297

WORLD HEADQUARTERS
MADISON HEIGHTS, MICHIGAN, USA
PHONE (810) 585-9393
FAX (810) 589-1062









WORLD WIDE W TELNET: DIALUP: TECH SUPPORT:


industry.net industry.net 412+WORLDNET persurer 412+967+3500 Welcome to our Product News page. Here we feature new products of interest to the gear and gear products markets. To get more information on these items, please circle the Reader Service Number shown.



Carbide Inserts

Madison Cutting Tools, Inc. announces the availability of singleedge, cylindrically ground carbide inserts for Accusize® precision spade drills. The inserts offer high wear resistance in applications requiring close tolerance drilling and uniform surface finishes. They are available uncoated and in a variety of coatings, including TiN and TiCN. They are available in sizes from 1/2" to 1 3/8" and fit the same holders as Madison's Duodex indexable HSS spade drills.

Circle Reader Service No. A-85



Stand-Alone Digital Servo Drives

Emerson Electronic Motion Controls announces that their MX Series of brushless digital servo amplifiers is available with a 50-year limited warranty. The amplifiers accept direct-line power input of 380 VAC to 460 VAC, 3 phase, eliminating the need for an isolation transformer. Available in five models, providing continuous rated current output of 2.8 to 16 amps. They have pulse width modulated design and sinusoidal commutation, ±10 volt analog velocity, and four I/O controllable, user-definable speeds with ramping.

Circle Reader Service No. A-86



Small Shop Coolant Equipment

Master Chemical Corporation offers three new pieces of equipment designed for the smaller metalworking shop. The Xybex 300 coolant recycling system has twin 125 gallon coolant holding tanks and an automatic coolant proportioning system and is capable of processing up to 120 gallons of coolant per hour. The Bantam™ Air-65 Yellow Bellied Sump Sucker is a 65-gallon sump cleaner powered by an air-venturi vacuum generator. The ESP™ Ultrafiltration series is a single-step oil/water filtration system that produces clean water from emulsified and non-emulsified oil wastes. Capable of processing up to 50 gallons per day of aqueous and non-aqueous oily waste streams including machining coolants, alkaline cleaners and rinse water from metal parts cleaning.

Circle Reader Service No A-87



Rockwell Hardness Tester

Instron introduces the Wilson 600 Series hardness testers, which incorporate a high stiffness frame and advanced

microprocessor design. The series is designed for versatility and ease of use in laboratory and factory floor applications. Four models are available with a throat depth of 6 1/4" and vertical capacities from 7-19". The 600 Series testers meet ASTM E-18 requirements. and models are available for testing on regular Rockwell and/or superficial Rock-well scales. The series comes with a full range of accessories.

Circle Reader Service No. A-88



Chuck Jaws

Ajax Industries offers chuck jaws for Kitagawa, Howa, Matsumoto, Cushman, Buck, Bison and SMW lathe chucks. They are available in serrated, thong & groove and Acme and square master key styles for both metric and English standard style chucks.

Circle Reader Service No. A-89



Compact Rail Rollers

Pacific Bearing Company has announced that the Rollon compact rail linear guideway system's rollers are now available for individual sale. Customers can now buy the rollers individually to create their own linear systems and sliders. The rollers are available in eccentric (adjustable) and

Up To \$70,000 Saved Per/Yr. With OBERLIN Coolant Filters!

Free Case Histories at Booth #244!

THE WORLD

OF GEARING

Oberlin Pressure Filters:

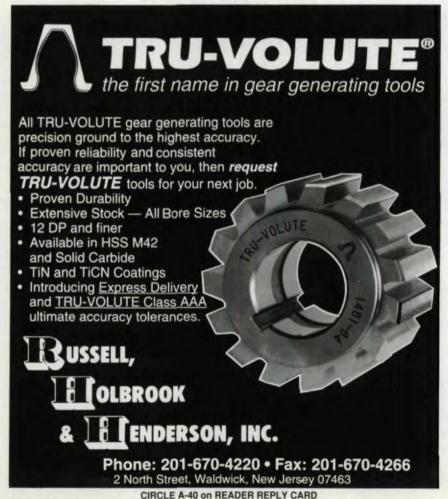
- ☐ Extend coolant life.
- ☐ Slash disposal costs.
- ☐ Produce a cleaner grind.
- ☐ Remove a higher percentage of sludge. No operator needed.
- ☐ Cleaner coolant helps to reduce oxidation and corrosion of the ground surfaces.
- ☐ Virtually eliminates dermatitis.
- ☐ Permits anti-rust ingredients to really work.

OBERLIN FILTER COMPANY

404 Pilot Court, Wauskesa, WI 53188

See You At Booth No. 244!

CIRCLE A-39 on READER REPLY CARD



PRODUCT NEWS

centric (centered) styles with either zinc-plated steel or rubber shields. They are life-lubricated and available in four different sizes. They are useful in a variety of applications including machine tool guards, safety panels, sliding doors and drawers and linear table movements.

Circle Reader Service No. A-90



3-D Laser Digitizer

Kreon Industrie (France) offers a contactless 3-D laser digitization system, which scans the surfaces of objects to enter their 3-D geometries into CAD systems for reverse engineering and part replication. Application areas include design of parts, molding and tooling for automotive, aerospace, appliance, business machines and industrial equipment. The system is compatible with all CAD software.

Circle Reader Service No. A-91

NASA Software

NASA's Software Technology Transfer Center offers CARRAC, a tool for combined analysis of reliability, redundancy and cost. CARRAC assists the user in choosing an optimal subsystem that will minimize cost. The program uses associated reliability and cost parameters to calculate and compare a total expected cost for each subsystem. The method of calculation can be selected from five different models, allowing application to a wide variety of cases. Written in Microsoft Quick-Basic for IBM PC-compatible computers.

Circle Reader Service No. A-92



Composite Gear Material

Intech Corp. offers composite gears made of the company's Power-Core™ material. Gears made of Power-Core are constructed with a metal hub that delivers a secure torque transmission and provides positive locking to the shaft. The plastic body imparts vibration dampening and self-lubricating characteristics to give quiet, maintenance-free performance. Available in sizes from 1 to 36" and in ring gears up to 96".

Circle Reader Service No. A-93

3-D Imaging of Gear **Tooth Surfaces**

Oxford Instruments offers the FACET™ Surface Characterization System, which combines techniques from scanning electron microscopy and X-ray microanalysis to produce 3-D images of engineering surfaces, including gear teeth. It can also generate topographical measurement and precise data on the distribution of the chemical elements in the surface.

Circle Reader Service No. A-94

ISO/QS-9000 Software

Engineered Work Systems, Inc. offers TILLIE™, Windows™-based software for preparing documentation for ISO 9000 or OS-9000 certification. The program purports to make correlation of job descriptions with employee training and proficiency levels easy. It also organizes this information into a relational database and automatically produces required documentation.

Circle Reader Service No. A-95





Checking internal spline diameters has never been easier.



External spline gage with built-in gage pins saves time and eliminates operator variability.

Comtorgages have always been known for their accuracy, durability and ease of use. The Comtorgage internal and external spline gages are no exception, especially where ease of use is concerned. By incorporating the appropriate gage pins directly into the construction of the Comtorgage, the need to hold the pins in place while taking a measurement is eliminated. A simple and effective "one piece" concept that saves time and eliminates possible operator variability. Highly repeatable and accurate measurements result. For this and all your high volume measuring needs... Comtorgage it!

Call (401) 765-0900 for a free catalog. Or write, Comtorgage Corporation, Industrial Drive, Slatersville,

CIRCLE A-41 on READER REPLY CARD PERRY TECHNOLOGY CORPORATION FELLOWS 20-4 CNC SHAPER W/ FANUE 16M DUE IN EARLY 1996 FOUR NEWLY REBUILT FELLOWS 10-4 GEAR SHAPERS ON LINE OVER 7500 HELICAL AND SPUR GEAR SHAPER CUTTERS IN STOCK OVER 750 DIFFERENT LEAD GUIDES TO FIT YOUR HELICAL NEEDS ALL GEAR & SPLINE TYPES FROM O" TO 48" DIAMETER IN SIZE

Visit us at Booth #127 The World of Gearing





CROWN SHAPING HELICALS:

INTERNALS EXTERNALS FACE GEARS ALL SPLINE TYPES SECTOR GEARS SERRATIONS

DIN - JIS - AGMA JAW COUPLINGS

TOUGH MATERIALS


AIRCRAFT SPECS FAST PROTOTYPES

NEW HARTFORD, CT. 06057 CIRCLE A-42 on READER REPLY CARD

PERRY TECHNOLOGY CORPORATION

PHONE: (860) 738-2525 - FAX: (860) 738-2455


P.O. BOX 21 - 29 INDUSTRIAL PARK ROAD



Multi-Module Aqueous Cleaning **Transfer System**

SurfTran Cleaning Systems has developed and built an automatic four module in-line transfer cleaning system for tier one suppliers. Each in-line module is separately controlled to precision clean different types and sizes of parts with different cleaning solutions. It is a CNC-programmable, closed-loop system that can process approximately 20 gallons per hour. The modules are individually programmable and contain functions such as rotation, oscillation, turbojet wash and rinsing, patented push-pull ultrasonic devices, hot air drying and patented vacuum shock drying for maximum cleaning.

Circle Reader Service No. A-96



High-Performance Servo-Worm Reducers

Andantex USA offers the new ATLANTA servo-worm reducers for a high level of precision and position accuracy in servo applications. The drives encompass newly designed worm and wheel tooth profiles, optimized to achieve angular backlash levels of less than three arc-minutes. Adjustable backlash, precision angular contact bearings to eliminate axial play. High radial and axial loads. Available in four sizes, up to 100 mm center distance. Reduction ratios from 4.75 to 50:1. Input speeds to 5,000 rpm. Output accessories are available.

Circle Reader Service No. A-97

Send your new product releases to: Gear Technology 1401 Lunt Avenue Elk Grove Village, IL 60007 Fax: 708-437-6618

CHOOSE THE GEAR INSPECTION SYSTEM THAT WORKS BEST FOR YOU

If you run a small to medium-size gear manufacturing company, the RC-400 Series could be your best choice. It can help you speed up your inspection process. Lower your rejection rate. Reduce your manufacturing

> costs. Even improve the quality of your product. Perhaps it can give you the competitive edge you've been looking for!

The RC-400 SERIES

- · Fast, Accurate Measurement-Spacing/Index, Lead. Involute Profile
- · State-of-the-art, 4-Axes System
- · Easy-to-use-IBM-Based
- Cost-Effective, Affordable.
- · Checks Gears, Splines, Hobs, and More
- Small Footprint
- 360° CNC Rotary Probe

To learn more, call, write, or FAX today! rechnology.inc

Come see us at Gear Expo **Booth #730**

Roto=Technology, Inc. 351 FAME ROAD • DAYTON, OHIO 45449-2388

(513) 859-8503 Toll Free 1-800-875-7686 Fax # (513)865-0656

Technology That Works...For You!



Interchangeability.



Now you can change one blade at a time or an entire set!

Reduce bevel cutter breakage downtime and expense with our finisher system. The complete A/W Systems finisher package includes body – 5" through 9" dia. – all hardware, and finisher blades,

each designed and precision-manufactured to be quickly exchanged as needed. Plus, you're assured quick turnaround on replacement blades.

Contact us about our line of roughing and finishing cutters with interchangeable blades for spiral gear production. Made in the U.S.A. Available now from your new, affordable source for straight and spiral bevel cutters!

A/W Systems Co., Royal Oak, MI • Tel: 810 544 3852 • Fax: 810 544 3922 Come see us at Gear Expo, Booth #726.

CIRCLE A-44 on READER SERVICE CARD



CLASSIFIEDS

COMPUTER AIDS

PC GEARS® GROWS UP:

- · Generated Gears
- · Tools and Tool Paths
- · Non-Generated Gears
- · Involute Splines, Racks
- · Inspection Calculations
- · Animated Meshing
- · Form Calculations
- · .DXF File Output



Because you asked for it! 800-437-2368

CIRCLE A-70 on READER REPLY CARD

WORKHOLDING



Your Solution to Your Pitch **Diameter Workholding Problems**

Benemac offers a completely new concept to locate and grip on the Pitch Diameter of spur and helical gears up to 40° with the locating of 15 or more pins. All using your existing workholding device.

Why not send us your drawings for review?

SYTEC Corporation 25 Middlesex Turnpike • P.O. Box 721

Essex, CT 06426

Tel. 860-767-1322 • Fax 860-767-1345

CIRCLE A-71 on READER REPLY CARD

GEAR TOOLING

GEAR CUTTING TOOLS

"On the Shelf Inventory"

DIAMETRAL & MODULE

· HOBS

· SHAPER CUTTERS

1DP and finer Made to AGMA standard

SPECIAL MADE TO ORDER TOOLS

· HOBS

- SHAPER CUTTERS
- SHAVING CUTTERS
- FORM RELIEVED INVOLUTE MILLING CUTTERS

BARIT INTERNATIONAL CORPORATION 3384 COMMERCIAL AVE.

NORTHBROOK, IL USA 60062-1909 TEL: 708-272-8128 FAX: 708-272-8210

CIRCLE A-72 on READER REPLY CARD

GEAR MFG.



- ·Dia. 5 mm to 850 mm.
- Module 0.5 to 20.
- · Spiral bevel grinding.
- Custom made gearboxes.
- Small batch quantity, early delivery, economical prices.

BEVEL GEARS (INDIA) PVT. LTD. 54/2 Whitefield Road · Mahadevapura Post Bangalore 560 048 • India Phone: 91-80-8510751/8511704 Fax: 91-80-8511476/5282387

> USA: Mr. Tom Johnson Phone: 602-275-3755 Fax: 602-244-9907

CIRCLE A-73 on READER REPLY CARD

HEAT TREATING

810 HUDSON ST. ANTIGO, WI 54409

Induction Hardening Tooth by Tooth NATCO Carburizina Carbonitriding Stress Relieving Normalizing Annealina Blasting & Straightening Metallurgical Laboratory

1-800-75-MERIT Fax: 715-627-2558

CIRCLE A-74 on READER REPLY CARD

Contour Induction Hardening Specialists

Spur, helical and bevel gears

Our gear hardening equipment includes 3 NATCO submerged process machines and 4 AJAX CNC-controlled gear scanning machines. We can also tool to meet any production need. Write for a free brochure.

American Metal Treating Company

1043 East 62nd Street Cleveland, OH 44103 (216) 431-4492 Fax: (216) 431-1508

CIRCLE A-75 on READER REPLY CARD

Rates: Line Classified—\$30 per line. 8 lines per inch. \$240 minimum. Classified Display (3" min.): 1X—\$525, 3X—\$495, 6X— \$465. Additional per inch: 1X-\$175, 3X-\$165, 6X-\$155. Gear Technology will set type to advertiser's layout or design a classified ad at no extra charge. Payment: Full payment must accompany classified ads. Send check or Visa/MasterCard/American Express number and expiration date to: Gear Technology, P.O. Box 1426, Elk Grove Village, IL 60009. Agency Commission: No agency commission on classifieds. Materials Deadline: Ads must be received by the 25th of the month, two months prior to publication. Acceptance: Publisher reserves the right to accept or reject classified advertisements at his discretion.

HELP WANTED

GEAR INSPECTION UPGRADE

If you are not using the latest IBM compatible "user-friendly" ROTO-SMART package for your gear testers, composite testers, lead testers, redliners, and other inspection systems, you need us!

With this service, which meets AGMA standards, you will have the latest in gear technology.

We can also supply a new RC-400 Gear Inspection System.

> Call 1-800-875-ROTO or Fax us at (513) 865-0656

ROTO-TECHNOLOGY, INC. 351 Fame Road, Dayton, OH

CIRCLE A-76 on READER REPLY CARD

GEAR TOOTH GRINDING SERVICES

- · Cost effective gear tooth grinding specialists
- · Gear manufacturers are our only customers
- Prototype and production quantities
- Capacity to 27.5" P.D., 3.5 D. P.
- · Able to match delivery to your requirements
- · All service to AGMA standards with Certified Gear Inspection Equipment

PRO-GEAR COMPANY, INC.

23 Dick Road Depew, NY 14043 Phone (716) 684-3811 Fax (716) 684-7717

CIRCLE A-77 on READER REPLY CARD

PFAUTER-MAAG CUTTING TOOLS LIMITED PARTNERSHIP

- HOB SHARPENING
- · SHAVING CUTTER GRINDING
 - · T.I.N. COATING SERVICE
- CUSTOM HEAT TREAT SERVICE

PFAUTER-MAAG CUTTING TOOLS

1351 Windsor Road, P.O. Box 2950 Loves Park, IL 61132-2950 Phone (815) 877-8900 Fax (815) 877-0264

CIRCLE A-78 on READER REPLY CARD

SPECIALIZING IN THE HARD-TO-DO GEAR GRIND **OPERATIONS**

- · Pencil Grind
- · Internal Gear Grind
- · External Gear Grind
- · Internal Spline Grind
- · External Spline Grind

We can accommodate most of your gear requirements, correct heat treat warpage problems plus correct most lead and involute error on gears and splines



309 S. 36th Street, Phoenix, AZ 85034 Ph 602-275-3755 • Fax 602-244-9907

CIRCLE A-79 on READER REPLY CARD

SCHREM HYDRAULIC LOCKNUT REPAIR

Schrem Hydraulic Locknuts can be repaired and recalibrated. JRM International, Inc., the North American Partner of Albert Schrem, GmbH, offers sales, repair services, product development, and training on the use of Schrem locknuts.

JRM International, Inc.

1214 Shappert Dr. Rockford, IL 61115 Tel: 815-282-9330

Fax: 815-282-9150

CIRCLE A-80 on READER REPLY CARD

AMERICAN GEAR & ENGINEERING, INC.

- BREAKDOWNS OUR SPECIALTY Will work from blueprint or samples All types of gears
- SPURS & HELICALS TO 76" Bevels up to 36" OD 1 DP Stub
- COMPLETE TOOLROOM FACILITIES

AMERICAN GEAR & ENGINEERING, INC. 38200 Abruzzi Drive Westland, MI 48185 Phone: (313) 595-6400 Fax: (313) 595-0149

CIRCLE A-81 on READER REPLY CARD

PROJECT ENGINEER

Requires thorough knowledge of advanced gear design: stress analysis, bearing and seal application, and tolerances. A good working knowledge of gear manufacture, gear inspection, production machining, and lubrication is necessary. This position as a project engineer and liaison to manufacturing requires organizational abilities and PC knowledge as well as experience checking engineering drawings for completeness, in writing test programs, in material selection, failure inspection and analysis, and in documentation of the results.

Must have 5 years' experience in design and development of parallel axis gears. Some experience with spiral bevel gears preferred. Engineering degree preferred.

Send resume to: Product Research & Development, T.E.A.M. Industries, P.O. Box 639, Bagley, MN 56621

Located in Northern Minnesota, TEAM Industries specializes in the engineering design, manufacturing, and assembly of power transmissions and drive train components for the Recreational, Lawn and Garden, Agricultural, and Automotive industries.

GEAR DESIGN ENGINEER

World class manufacturer has excellent opportunity for a Gear Design Engineer with:

- Experience in design and analysis for the manufacture of high precision (AGMA 12-14) gears, gear units and power transmission products.
- · Project Engineer experience; comfortable carrying a project from concept through manufacture and test.
- · Effective communication skills for technical presentations, customer interface, etc.
- . B.S.M.E or M.S.M.E.
- Bearing and rotor dynamics analysis. CAD. FEA a plus.

Please mail or fax resume c/o Human Resources Department:

WESTECH

2600 East Imperial Highway • Lynwood, CA 90262 (310) 605-2600 • FAX (310) 898-3590 EOE/M/F/D/V

WANTED GEAR MANUFACTURING SUPERVISOR

Excellent opportunity for personal growth with small Southeastern Pennsylvania manufacturer of high quality custom gear drives (12-20 lbs. each). 5+ years experience in CNC hobbing in high quantity environments desired. Some knowledge of related remanufacturing operations a plus. Optimize hobbing operations, supervise, instruct personnel. Needs good interpersonal skills, high initiative, very high level of quality awareness. Excellent salary and benefit package.

Resumes in confidence to:

President ASI Technologies Inc. 405 Caredean Drive Horsham, PA 19044

The Sines of the Fathers

Gear Technology's bimonthly aberration — gear trivia, humor, weirdness and oddments for the edification and amusement of our readers. Contributions are welcome.

our Addendum team has come across a number of Good Ole Boys in its time; now we bring you something of even more interest-a Good Ole Gear Book. Mr. Robert Price, of Automation • Gears • Machinery, a gear consulting firm in Delanson, NY, shared with us a real find.

A collector of rare books when he's not out solving other people's gear problems, Bob Price showed us his 1806 copy of A Treatise on the Teeth of Wheels, Pinions, &c, by Charles Étienne Louis Camus. The book, in remarkably good condition (we should all look so good at 189), is a translation from the French of Books X and XI of Camus' Cours de Mathématique, first published in Paris in 1766. It also includes extracts from another important contemporary book, Imison's Elements of Science and Art, Vol. 1.

The significance of the book is seen more clearly in its historical context. By 1806 the industrial revolution was beginning to make itself felt in England. Watt had perfected his steam engine and others were developing variations on the theme with nearly the speed of a software revision. New uses for gears (and the need to build them more and more accurately) were growing exponentially. Books like the Treatise were invaluable for those early engineers riding the first wave of industrial development.

Boy Genius

Camus was one of the Boy Wonders of the 18th century Enlightenment. Born in France in 1699, he was addressing the French Academy on mathematical subjects by the time he was twelve. More than an intellectual oddity, he also had a sense of adventure. In 1736, he was part of an expedition to Lapland co-led by Anders Celsius (yes, that Celsius), to measure accurately a degree of latitude.

Camus became a professor of mathematics and engineering at the University of Paris. He was appointed the Royal Architect in 1739 and a Fellow of the Royal Society in 1764. He died in Paris in 1768, but his research into cogs, cogged wheels and pinions remained important for the engineering pioneers of the early 19th century.

Pages of History

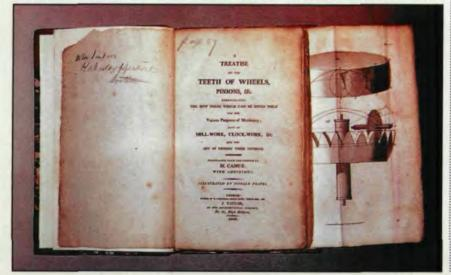
The book itself is fascinating and has a certain air of mystery. The paper is heavy, with a high rag content, and the type was hand-set. Bob Price speculates that the book was originally bound in leather, but was rebound, probably sometime in the mid- to late 1800s. The current binding is heavy board covered with marbled paper and trimmed in brown leather with gold lettering on the spine. All the wood-block-print diagrams are bound at the back of the book in an interesting three-part accordion fold with a very wide left margin that allows them to be pulled out and viewed side-by-side with the appropriate text.

One of the book's previous owners has left his personal mark. On the front flyleaf, Alan Simpson of Kirkcudbrightshire, Scotland, has signed the book. Based on the note he made on the title page, we can assume he found something of interest on page 97, which covers ". . . the Number of the Teeth which the Wheels of a Machine ought to have, that two or more of them may perform in the same Time a given Number of Revolutions."

On the back flyleaf is another intriguing note in the same handwriting: "Presented to Allan Simpson for his kindness to one Janet Sinklar, teacher of Edinburgh." Who was Janet Sinklar, and what kindness did Simpson perform?

Another mystery is how the book got from Alan Simpson's library in Scotland to a used book dealer in Rhode Island, from whom Bob Price purchased it. Any number of possibilities occur.

The Addendum staff has already turned their imaginations to the development of possible plots for a movie or a glitzy t.v. mini-series (with Mel Gibson as Simpson and Jane Seymour as Janet Sinklar). Contributions to this venture, (creative or financial-especially financial) will be appreciated. We'll thank you in our Oscar acceptance speech. Honest. O



- Crown hobbing for noise reduction and misalignment compensation.
- Hard hobbing with carbide hobs after heat treat as a substitute for gear grinding.
- CNC hobbing and shaping alignment programs for varying teeth and pitches.
- Hobbing 2 tooth & greater helical pinions.
- Special forms such as flexible couplings or high helix worms and camshafts.
- · Precision analytical gear inspection.
- · Hob sharpening.

Forest City Gear...the most modern fine and medium pitch gear job shop in the world.

815-623-2168 Fax: 815-623-6620 11715 Main Street P. O. Box 80

Roscoe, IL 61073-0080

John Wasson Iliniza Sur Equador

Come visit us. We welcome our competitors!

Member of the American Gear Manufacturers Association



FOREST CITY GEA

THE WHOLE TOOTH... AND NOTHING BUT THE TOOTH.

"These teeth need high-speed hobbing with high accuracy. Get a Gleason 125GH Hobber." "With this gear, automatic threaded-wheel CNC grinding is the way to go. Get a Gleason TAG 400."



Spur and Helical Gear Manufacturing Technology

If you hob and/or grind precision gears, Gleason machines can give you faster production response, higher quality assurance, lower tooling costs, and more parts per hour per machine. For starters, there's our high-rigidity CNC hobbers.

High-Volume Hobbing... in Small Quantities

Now you can combine high speed and high accuracy, with today's need for fast changeover and versatility. All in one affordable, highly-rigid CNC hobber that you can run wet or dry. Use of multi-gash hobs let you reduce cutting cycle times. And tool-free hob change (in seconds) gives you high-uptime batch run capability.



PHOENIX 125GH 6-Axis CNC Hobber



TAG 400 8-Axis CNC Gear Grinder

Completely Automatic Dressing and Grinding

Gleason's CNC Spur and Helical Gear Grinder provides completely automatic dressing and grinding cycles, to maximize production rates, wheel life, and gear quality while eliminating dressing guesswork. Utilizing the threaded-wheel generating process, you get continuously variable wheel speeds from 0-2500 rpm for process flexibility. 8-axis CNC lets you minimize initial setup and subsequent changeover time.

We also offer a 5-axis CNC chamfering/deburring machine and a CNC honing machine, as well as our 130-year leadership in machines for bevel/hypoid gears. Backed with worldwide support. Call 1-800-643-2770 or your Gleason regional sales manager.



SEE US, AND OUR NEW CNC HURTH SHAVING MACHINE, AT GEAR EXPO, BOOTH # 132.

The Gleason Works, 1000 University Ave., Rochester, NY 14692-2970 (716) 473-1000 FAX: (716) 461-4348

Gleason